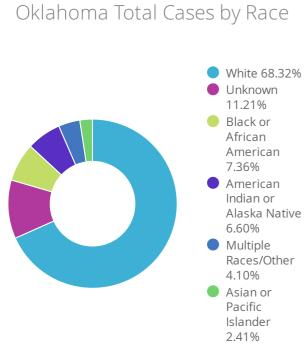
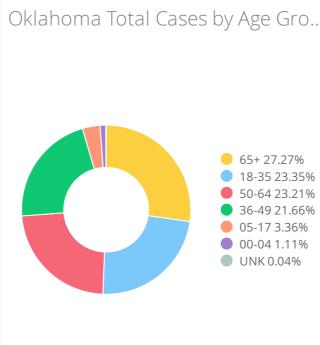
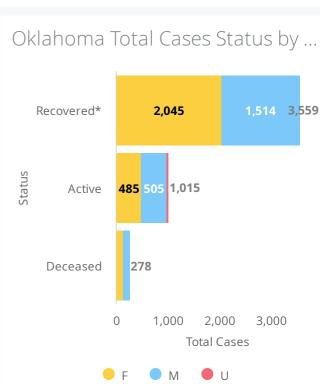
COVID-19 Cases - Main Page			
ON Sullillary	טה נמשבש	טע הבמנווף	ON RECOVERED
Cases Updated As Of:	4,852	278	3,559
2020-05-13	↑ 120 _{DoD*}	O _{DoD*}	↑ 136 _{DoD*}
us summary	US Cases	US DEGUIS	US RECOVETEU
Cases Updated As Of: 2020-05-12	1,369,574 ↑ 21,693 DoD*	82,376 ↑ 1,694 _{DoD*}	230,287 ↓ -2,446 _{DoD*}
Oklahoma Case Status by Date of Onset Oklahoma Cumulative Cases by Date Reported			
150 100 50 Mar 9 Mar 23 Date of Onset is the Date Active Deceased	Apr 6 Apr 20 May 4 • Symptoms are First Reported Recovered* → Trend Line***	4,000 3,000 1,000 1,000 Mar 16 Mar 30 Running total of the num Cases → Deaths → Re	Apr 13 Apr 27 May 11 aber of cases reported to-date ecovered* ◆ Ever Hospitalized
Oklahoma Total Cases by Race Oklahoma Total Cases by Age Gro Oklahoma Total Cases Status by			







View Data for Confirmed Cases

Symptom Tracker

Personal Protective and Hospital Equipment

View Data for Recoveries

OSDH District Breakout

View Data Downloads

DoD* indicate the delta († 4) or rate of change (%) over the past 24 hours only.

View Data by City

View Data by Zip

View Data by County

DoD* indicate the delta († 1) or rate of change (%) over the past 24 hours only.

**Data shown are preliminary and subject to change as additional information is obtained.

Race/Ethnicity containing missing data is bucketed into the unknown category.

*Recovered: currently not hospitalized or deceased and 14 days after onset/report. Recoveries calculated beginning on 4/6/2020.

***Other: Contains Missing, Unknown, Small Cities, Towns or Zip Codes (<100 population)

Trend Line*** is a 7 day rolling average of the number of the confirmed cases by date of symptom