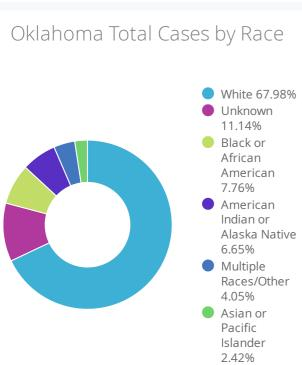
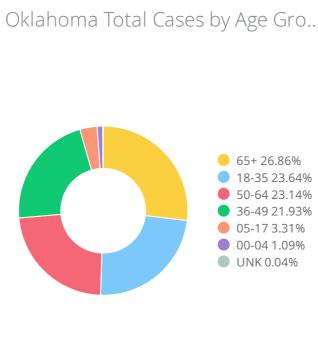
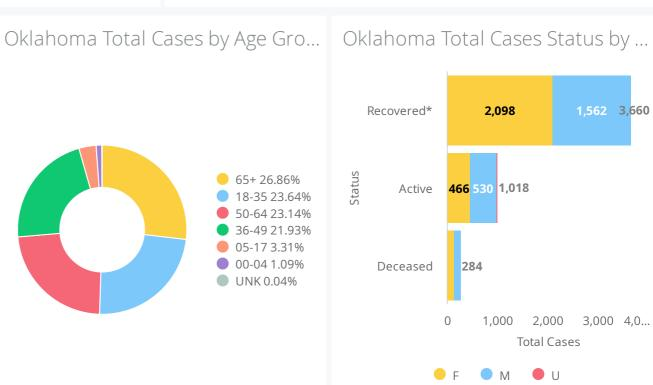
COVID-19 Cases - Main Page			
OK Sullillary	UN Cases	טע הבמנווף	ON RECOVERED
Cases Updated As Of:	4,962	284	3,660
2020-05-14	↑ 110 _{DoD*}	↑ 6 DoD*	↑ 101 _{DoD*}
บว วนเบเนสาy	US Cases	บว มะสนเร	US RECOVETEU
Cases Updated As Of: 2020-05-13	1,390,406 ↑ 20,832 DoD*	84,119 ↑ 1,743 _{DoD*}	243,430 ↑ 13,143 _{DoD*}
Oklahoma Case Status by Date of Onset		Oklahoma Cumulative Cases by Date Reported 5,000 4,000	
		2,000	
Date of Onset is the Date Symptoms are First Reported ■ Active ■ Deceased ■ Recovered* → Trend Line***		Running total of the number of cases reported to-date ◆ Cases ◆ Deaths ◆ Recovered* ◆ Ever Hospitalized	
2 Security 2 Necovered 2 Ever riospitalized			







View Data by County View Data by City View Data by Zip View Data for View Data for View Data for Deaths **Confirmed Cases** Recoveries Personal Protective and **OSDH** District Symptom Tracker Hospital Equipment Breakout View Data Downloads

DoD* indicate the delta († \downarrow) or rate of change (%) over the past 24 hours only. **Data shown are preliminary and subject to change as additional information is obtained. Race/Ethnicity containing missing data is bucketed into the unknown category. *Recovered: currently not hospitalized or deceased and 14 days after onset/report. Recoveries calculated beginning on 4/6/2020. ***Other: Contains Missing, Unknown, Small Cities, Towns or Zip Codes (<100 population)

Trend Line*** is a 7 day rolling average of the number of the confirmed cases by date of symptom