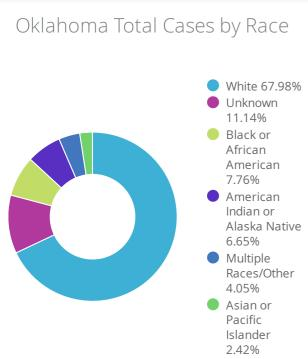
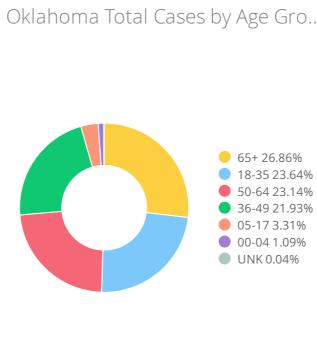
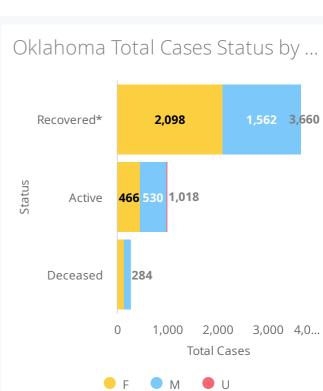
COVID-19 Cases - Main Page			
ON Sullillary	UN CASES	טע הבמנווז	ON RECOVETED
Cases Updated As Of:	4,962	284	3,660
2020-05-14	↑ 110 _{DoD*}	↑ 6 DoD*	↑ 101 _{DoD*}
US Sullillary	US Cases	OS DEGUIS	US RECOVETED
Cases Updated As Of: 2020-05-13	1,390,406 ↑ 20,832 DoD*	84,119 ↑ 1,743 _{DoD*}	243,430 ↑ 13,143 _{DoD*}
Oklahoma Case Status by Date of Onset 150 100 100 Mar 9 Mar 23 Apr 6 Apr 20 May 4 Date of Onset is the Date Symptoms are First Reported Active Deceased Recovered* Trend Line***		Oklahoma Cumulative Cases by Date Reported 5,000 4,000 3,000 1,000 Mar 16 Mar 30 Apr 13 Apr 27 May 11 Running total of the number of cases reported to-date Cases Deaths Recovered* Ever Hospitalized	
Oklahoma Total Cases by Race Oklahoma Total Cases by Age Gro Oklahoma Total Cases Status by			







View Data by CountyView Data by CityView Data by ZipView Data for
Confirmed CasesView Data for DeathsView Data for
RecoveriesSymptom TrackerPersonal Protective and
Hospital EquipmentOSDH District
BreakoutView Data Downloads

DoD* indicate the delta (1 1) or rate of change (%) over the past 24 hours only.

**Data shown are preliminary and subject to change as additional information is obtained.

Race/Ethnicity containing missing data is bucketed into the unknown category.

*Recovered: currently not hospitalized or deceased and 14 days after onset/report. Recoveries calculated beginning on 4/6/2020.

***Other: Contains Missing, Unknown, Small Cities, Towns or Zip Codes (<100 population)

Trend Line*** is a 7 day rolling average of the number of the confirmed cases by date of symptom