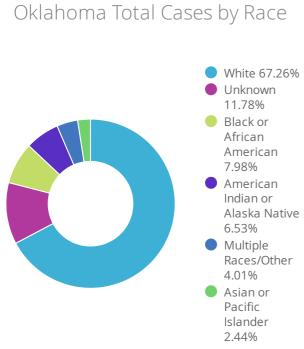
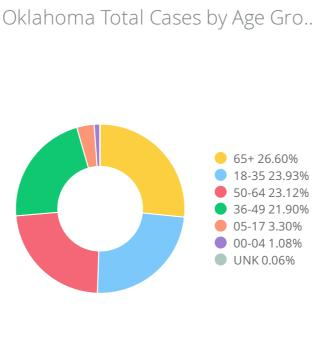
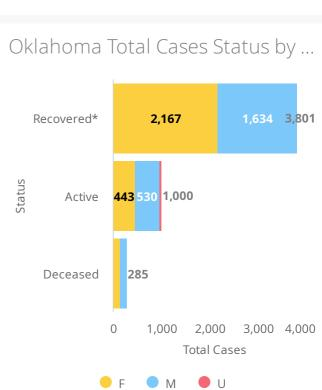
COVID-19 Cases - Main Page							
OK Sullillary	UN CASES	טה שבמנווט	ON RECOVERED				
Cases Updated As Of:	5,086	285	3,801				
2020-05-15	↑ 124 _{DoD*}	↑ 1 _{DoD*}	↑ 141 _{DoD*}				
US Sullillary	US Cases	US DEALIIS	US RECOVETEU				
Cases Updated As Of:	1,417,774	85,898	246,414				
2020-05-14	↑ 27,368 dod*	↑ 1,779 _{DoD*}	↑ 2,984 DoD*				
Oklahoma Case Status by Date of Onset		Oklahoma Cumulative Cases by Date Reported 5,000 4,000					
		3,000 2,000 1,000 Mar 16 Mar 30 Apr 13 Apr 27 May 11 Running total of the number of cases reported to-date					
				 Active Deceased Recovered* ★ Trend Line*** ★ Cases ★ Deaths ★ Recovered* ★ Ever Hospitalized 			
				Oklahoma Total Cases by Race Oklahoma Total Cases by Age Gro Oklahoma Total Cases Status by			







View Data by CountyView Data by CityView Data by ZipView Data for Confirmed CasesView Data for DeathsView Data for RecoveriesSymptom TrackerPersonal Protective and Hospital EquipmentOSDH District BreakoutView Data DownloadsView Data Downloads

DoD* indicate the delta († 1) or rate of change (%) over the past 24 hours only.

**Data shown are preliminary and subject to change as additional information is obtained.

Race/Ethnicity containing missing data is bucketed into the unknown category.

*Recovered: currently not hospitalized or deceased and 14 days after onset/report. Recoveries calculated beginning on 4/6/2020.

***Other: Contains Missing, Unknown, Small Cities, Towns or Zip Codes (<100 population)

Trend Line*** is a 7 day rolling average of the number of the confirmed cases by date of symptom