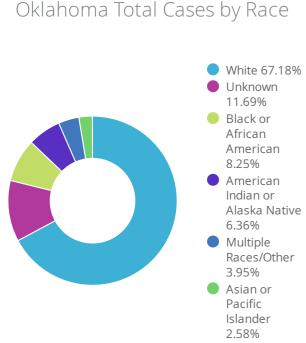
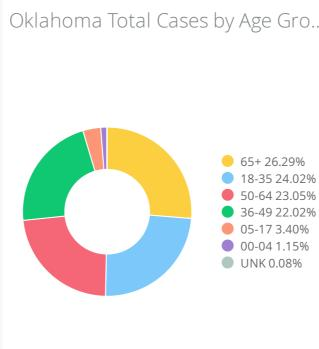
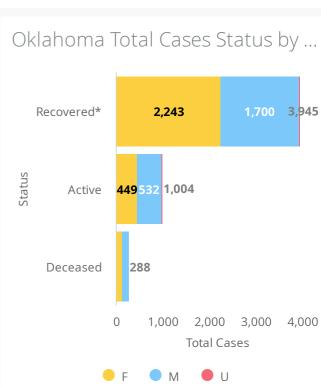
ON Summary	UN CASES	OV DEATII2	ON RECOVERED
Cases Updated As Of:	5,237	288	3,945
2020-05-16	↑ 151 _{DoD} *	↑3 _{DoD*}	↑ 144 _{DoD*}
บร รนเบเสเช	US Cases	บว มะสนเร	US RECOVETEU
Cases Updated As Of:	1,442,824	87,530	250,747
2020-05-15	↑ 25,050 dod*	↑ 1,632 dod*	↑ 4,333 _{DoD*}
Mar 9 Mar 23 A Date of Onset is the Date	tus by Date of Onset Trend Line***	5,000 4,000 3,000 1,000 Mar 16 Mar 30 Running total of the r	Apr 13 Apr 27 May 11 number of cases reported to-date Recovered* Ever Hospitalized
Oklahoma Total Cases b		Cases by Age Gro Oklah	noma Total Cases Status b







View Data for Confirmed Cases

Niew Data for Deaths

Personal Protective and Hospital Equipment

View Data Downloads

DoD* indicate the delta († 1) or rate of change (%) over the past 24 hours only.

**Data shown are preliminary and subject to change as additional information is obtained.

Race/Ethnicity containing missing data is bucketed into the unknown category.

View Data by City

View Data by Zip

View Data by County

Trend Line*** is a 7 day rolling average of the number of the confirmed cases by date of symptom

*Recovered: currently not hospitalized or deceased and 14 days after onset/report. Recoveries