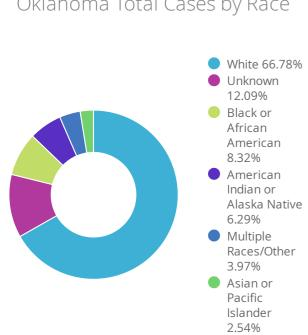
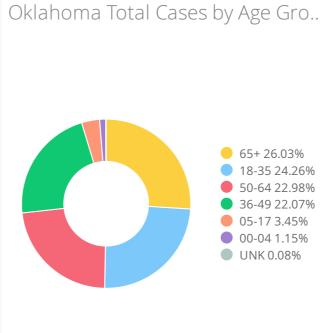
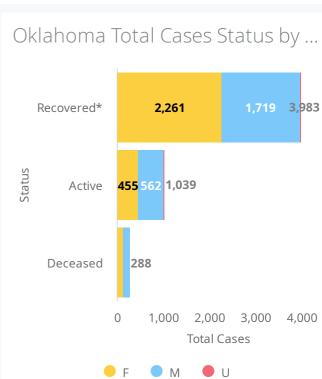
| COVID-19 Cases - Main Page | | | |
|--|--|--|---|
| ON Sullillary | OV Cases | OK DEGUIS | ON RECOVETEU |
| Cases Updated As Of: | 5,310 | 288 | 3,983 |
| 2020-05-17 | ↑ 73 _{DoD*} | O _{DoD*} | ↑ 38 DoD* |
| US Summary | U3 Cases | บว มะสนเร | US RECOVETEU |
| Cases Updated As Of: | 1,467,820 | 88,754 | 268,376 |
| 2020-05-16 | ↑ 24,996 _{DoD*} | ↑ 1,224 _{DoD*} | ↑ 17,629 _{DoD*} |
| Oklahoma Case Status by Date of Onset | | Oklahoma Cumulative Cases by Date Reported | |
| 150 100 50 Mar 9 Mar 23 Apr 6 Apr 20 May 4 Date of Onset is the Date Symptoms are First Reported | | | Apr 13 Apr 27 May 11 mber of cases reported to-date |
| Active | | | |
| W U U 1 1 8 A A 8 | White 66.78% Unknown 2.09% Black or African American 3.32% | Recove | |







View Data by County View Data by City View Data by Zip View Data for View Data for View Data for Deaths **Confirmed Cases** Recoveries Personal Protective and **OSDH** District Symptom Tracker Hospital Equipment Breakout View Data Downloads

DoD* indicate the delta († \downarrow) or rate of change (%) over the past 24 hours only. **Data shown are preliminary and subject to change as additional information is obtained. Race/Ethnicity containing missing data is bucketed into the unknown category. *Recovered: currently not hospitalized or deceased and 14 days after onset/report. Recoveries calculated beginning on 4/6/2020. ***Other: Contains Missing, Unknown, Small Cities, Towns or Zip Codes (<100 population)

Trend Line*** is a 7 day rolling average of the number of the confirmed cases by date of symptom