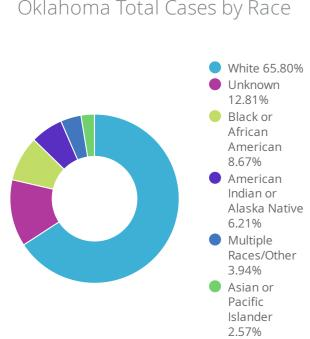
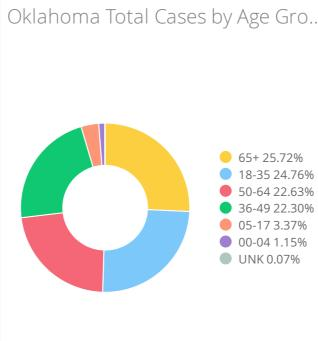
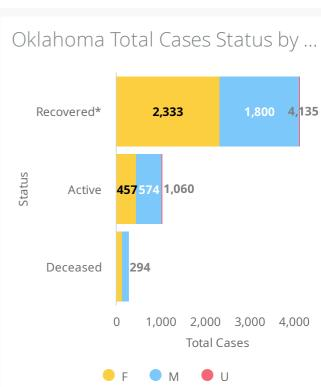
COVID-19 Cases - Main Page			
UN Sullillary	UN CASES	טע הפמווז	טה הפנטיפופט
Cases Updated As Of:	5,489	294	4,135
2020-05-19	↑ 91 _{DoD*}	↑ 6 DoD*	↑ 127 _{DoD*}
US Sullillary	US CASES	O2 Dearil2	US RELUVEIEU
Cases Updated As Of:	1,508,308	90,347	283,178
2020-05-18	↑ 21,551 _{DoD*}	↑ 785 DoD*	↑ 10,913 _{DoD*}
Oklahoma Case Status by Date of Onset Oklahoma Cumulative Cases by Date Reported 5,000 4,000			
100		3,000	South State of the
50			A STATE OF THE STA
			A STATE OF THE STA
Mar 9 Mar 23 Apr 6 Apr 20 May 4 May 18 Mar 16 Mar 30 Apr 13 Apr 27 May 11 Date of Onset is the Date Symptoms are First Reported Running total of the number of cases reported to-date			
 Active Deceased Recovered* ★ Trend Line*** ★ Cases ★ Deaths ★ Recovered* ★ Ever Hospitalized 			
Oklahoma Total Cases by Race Oklahoma Total Cases by Age Gro Oklahoma Total Cases Status by			
• w	/hite 65.80%		







View Data by CountyView Data by CityView Data by ZipView Data for Confirmed CasesView Data for DeathsView Data for RecoveriesSymptom TrackerPersonal Protective and Hospital EquipmentOSDH District BreakoutView Data DownloadsView Data Downloads

DoD* indicate the delta († 1) or rate of change (%) over the past 24 hours only.

**Data shown are preliminary and subject to change as additional information is obtained.

Race/Ethnicity containing missing data is bucketed into the unknown category.

*Recovered: currently not hospitalized or deceased and 14 days after onset/report. Recoveries calculated beginning on 4/6/2020.

***Other: Contains Missing, Unknown, Small Cities, Towns or Zip Codes (<100 population)

Trend Line*** is a 7 day rolling average of the number of the confirmed cases by date of symptom