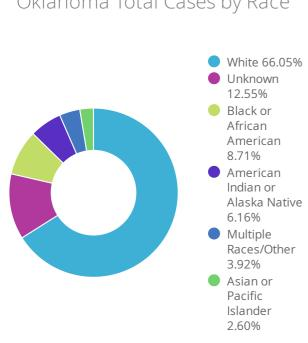
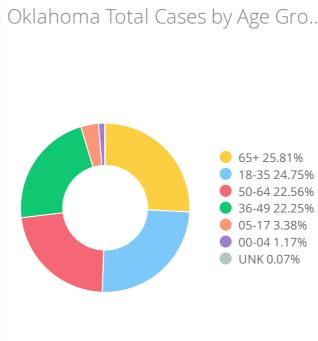
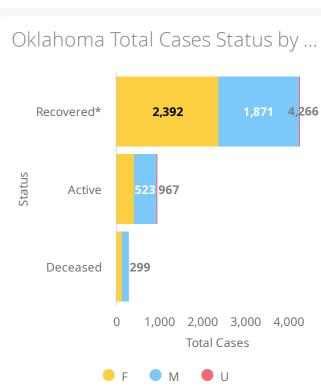
COVID-19 Cases - Main Page			
UN SUIIIIIIary	UN CASES	OV DEGILI2	ON RECOVERED
Cases Updated As Of:	5,532	299	4,266
2020-05-20	↑ 43 _{DoD*}	↑ 5 DoD*	↑ 131 _{DoD*}
US Sullillary	US Cases	OS DEGUIS	US RECOVETEU
Cases Updated As Of:	1,528,568	91,921	289,392
2020-05-19	↑ 20,260 DoD*	↑ 1,574 _{DoD*}	↑ 6,214 _{DoD*}
Oklahoma Case Status by Date of Onset		Oklahoma Cumulative Cases by Date Reported	
200 150 100 Mar 9 Mar 23 Apr 6 Apr 20 May 4 May 18 Date of Onset is the Date Symptoms are First Reported Active Deceased Recovered* Trend Line***		5,000 4,000 3,000 1,000 Mar 16 Mar 30 Apr 13 Apr 27 May 11 Running total of the number of cases reported to-date Cases Deaths Recovered* Ever Hospitalized	
Oklahoma Total Cases by Race Oklahoma Total Cases by Age Gro Oklahoma Total Cases Status by			







View Data for Confirmed Cases

Symptom Tracker

Personal Protective and Hospital Equipment

View Data Downloads

DoD* indicate the delta († 1) or rate of change (%) over the past 24 hours only.

**Data shown are preliminary and subject to change as additional information is obtained.

View Data by City

View Data by Zip

View Data by County

Trend Line*** is a 7 day rolling average of the number of the confirmed cases by date of symptom

Race/Ethnicity containing missing data is bucketed into the unknown category.

*Recovered: currently not hospitalized or deceased and 14 days after onset/report. Recoveries