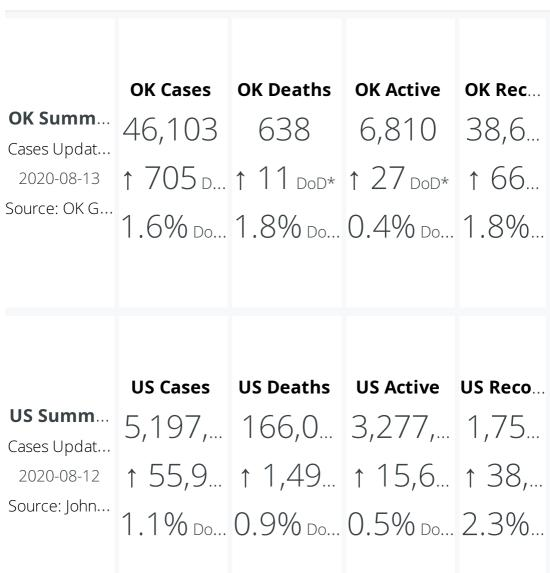
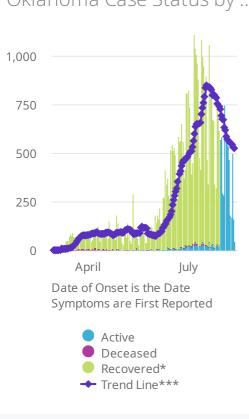
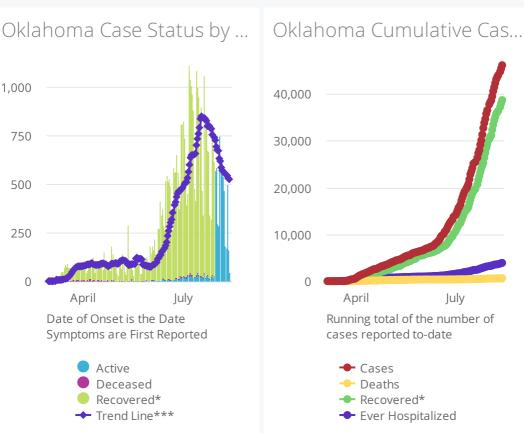
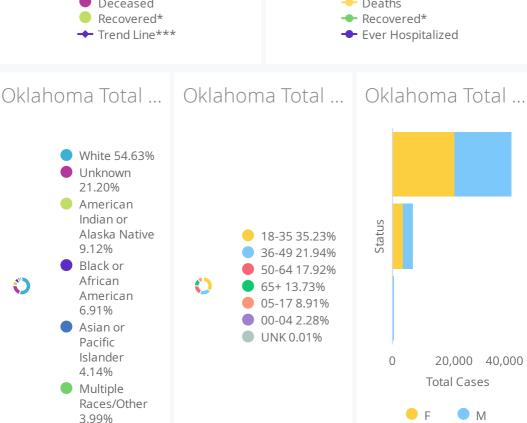
COVID-19 Cases - Main Page









View Data for Confirmed Cases Symptom Tracker View Data for Deaths

View Data by County View Data by City

Personal Protective and Hospital Equipment View Data Downloads

View Data for Recoveries

View Data by Zip

Breakout

OSDH District

**Data shown are preliminary and subject to change as additional information is obtained.

Race/Ethnicity containing missing data is bucketed into the unknown category.

DoD* indicate the delta († 1) or rate of change (%) over the past 24 hours only.

*Recovered: currently not hospitalized or deceased and 14 days after onset/report. Recoveries

calculated beginning on 4/6/2020. Trend Line*** is a 7 day rolling average of the number of the confirmed cases by date of symptom

onset or positive test result for asymptomatic cases. A 7 day lag has been applied to the trend line based on information collected to-date for the week of 5/3 and 5/9 where within 7 days of onset date 90% of the cases had been reported.

**** The purpose of publishing aggregated statistical COVID-19 data through the OSDH Dashboard,