







Situation



ATTENTION: All test results conducted through the OSDH public health laboratory are sent to the ordering physician or submitting clinical facility. Results will not be provided by phone, nor will the status of the pending test be advised by phone. If test results are positive, public health officials initiate an investigation, which results in notifying the patient and provider to conduct the case investigation and contact tracing.

Current Situation

COVID-19 is a virus identified as the cause of an outbreak of respiratory illness first detected in Wuhan City, Hubei Province, China in 2019 and has since spread globally into a pandemic. Symptoms of COVID-19 include fever, cough, and shortness of breath. While roughly 80% of cases report mild symptoms, some progress into severe pneumonia and multi-organ failure and can lead to death. Current data indicates the risk of death for those contracting COVID-19 notably increases for individuals above the age of 60 or for individuals with autoimmune conditions. On January 11, 2020, the first set of individuals in the United States tested positive for COVID-19. The virus has since spread across all 50 states and the number of individuals testing positive for COVID-19 continues to rapidly grow each day.

COVID-19 Oklahoma Test Results

Positive (In-State)	1,868
*Total Cumulative Negative Specimens	20,790
*Total Cumulative Number of Specimens to Date	22,511
Total Cumulative Hospitalizations	446
Deaths	94

^{*}The total includes laboratory information provided to OSDH at the time of the report. Total counts may not reflect unique individuals.

COVID-19 Cases by Testing Laboratory

Laboratory	Cases
Diagnostic Laboratory of Oklahoma	309
State Public Health Laboratory	193
Other	1,366
Total	1,868

COVID-19 Cases by Age Grouping

Age Group, Years	COVID-19 Cases	Deaths	
00-04	16	0	
05-17	30	0	
18-35	329	2	
36-49	384	3	
50-64	486	12	
65+	623	77	
Total	1,868	94	
Age Range: 0-102 yrs	Median Age: 56		

COVID-19 Cases by Gender

Gender	Cases	Deaths
Female	1006	44
Male	862	50
Total	1,868	94

COVID-19 Cases by County

County	Cases	Deaths
Adair	27	2

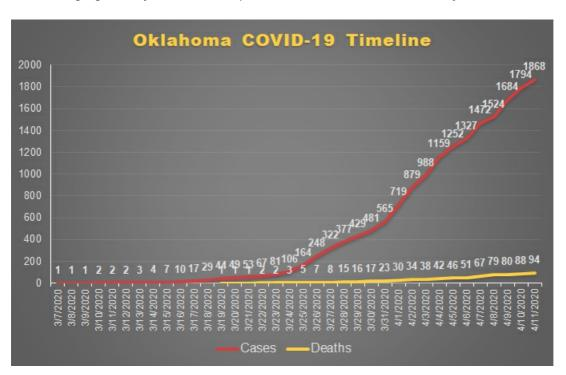
County	Cases	Deaths
Atoka	1	0
Beaver	1	0
Beckham	1	0
Bryan	3	0
Caddo	9	0
Canadian	56	1
Carter	1	0
Cherokee	18	1
Choctaw	2	0
Cleveland	247	17
Comanche	49	0
Cotton	4	0
Craig	6	0
Creek	54	3
Custer	5	0
Delaware	24	0
Dewey	1	0
Garfield	6	1
Garvin	10	0
Grady	11	0
Grant	2	0
Greer	48	4
Jackson	7	0
Jefferson	1	0
Kay	42	3
Kingfisher	5	0
Kiowa	1	0
Latimer	4	1
Le Flore	3	0
Lincoln	11	0
Logan	7	0
Love	2	0
Major	1	0

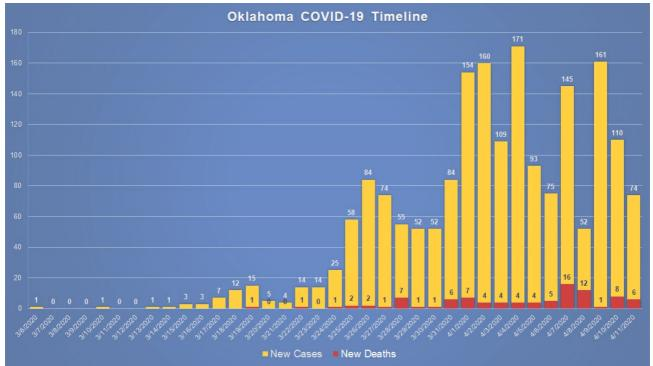
County	Cases	Deaths
Marshall	1	0
Mayes	13	2
McClain	18	0
McCurtain	2	0
Murray	1	0
Muskogee	21	2
Noble	6	0
Nowata	10	0
Okfuskee	1	0
Oklahoma	425	19
Okmulgee	13	0
Osage	45	7
Ottawa	16	0
Pawnee	26	2
Payne	28	0
Pittsburg	8	0
Pontotoc	9	0
Pottawatomie	25	3
Rogers	24	0
Seminole	6	1
Sequoyah	9	2
Stephens	13	1
Texas	3	0
Tillman	1	0
Tulsa	323	16
Wagoner	67	4
Washington	83	2
Woodward	1	0
Total	1,868	94

^{*} Community spread is defined as the spread of an illness for which the source of infection is unknown. For purposes of our COVID-19 reporting, we are highlighting the counties that contain a positive case.

Footnote: As additional information is obtained through the investigation process, today's table includes corrections for Garvin, McClain, and Osage counties which were reduced by one case due to case duplication and residence clarification.

Counties highlighted in yellow on the map above indicate a death in that county.





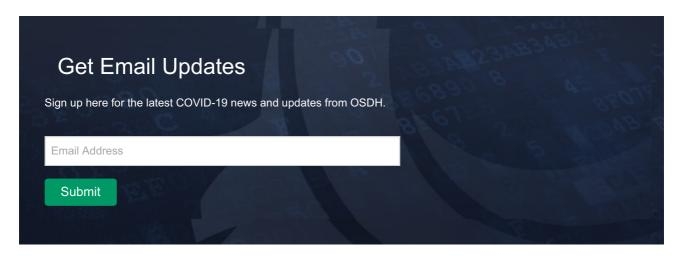
Data Source: Acute Disease Service, Oklahoma State Department of Health. *As of 2020-04-11 at 7:00 AM.







WHAT YOU SHOULD KNOW KN95 RESPIRATOR



Tweets by HealthyOklahoma

About | Accessibility | Contact | Policies

Copyright © 2020 State of Oklahoma