



 $\equiv$ 



Situation

. . . . .

ATTENTION: All test results conducted through the OSDH public health laboratory are sent to the ordering physician or submitting clinical facility. Results will not be provided by phone, nor will the status of the pending test be advised by phone. If test results are positive, public health officials initiate an investigation, which results in notifying the patient and provider to conduct the case investigation and contact tracing.

# **Current Situation**

COVID-19 is a virus identified as the cause of an outbreak of respiratory illness first detected in Wuhan City, Hubei Province, China in 2019 and has since spread globally into a pandemic. Symptoms of COVID-19 include fever, cough, and shortness of breath. While roughly 80% of cases report mild symptoms, some progress into severe pneumonia and multi-organ failure and can lead to death. Current data indicates the risk of death for those contracting COVID-19 notably increases for individuals above the age of 60 or for individuals with autoimmune conditions. On January 11, 2020, the first set of individuals in the United States tested positive for COVID-19. The virus has since spread across all 50 states and the number of individuals testing positive for COVID-19 continues to rapidly grow each day.

#### **COVID-19 Oklahoma Test Results**

Positive (In-State)	1,970
*Total Cumulative Negative Specimens	20,790
*Total Cumulative Number of Specimens to Date	22,511
Total Cumulative Hospitalizations	453
Deaths	96

<sup>\*</sup>The total includes laboratory information provided to OSDH at the time of the report. Total counts may not reflect unique individuals.

## **COVID-19 Cases by Testing Laboratory**

Laboratory	Cases
Diagnostic Laboratory of Oklahoma	319
State Public Health Laboratory	229
Other	1,422
Total	1,970

### **COVID-19 Cases by Age Grouping**

Age Group, Years	COVID-19 Cases	Deaths	
00-04	19	0	
05-17	31	0	
18-35	348	2	
36-49	400	3	
50-64	499	14	
65+	673	77	
Total	1,970	96	
Age Range: 0-102 yrs	Median Age: 56		

## **COVID-19 Cases by Gender**

•		
Gender	Cases	Deaths
Female	1,081	44
Male	889	52
Total	1,970	96

## **COVID-19 Cases by County**

County	Cases	Deaths
Adair	27	2

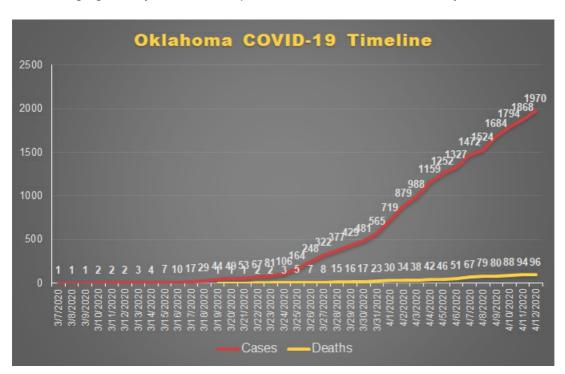
County	Cases	Deaths
Atoka	1	0
Beaver	1	0
Beckham	1	0
Bryan	3	0
Caddo	9	0
Canadian	56	1
Carter	1	0
Cherokee	18	1
Choctaw	2	0
Cleveland	264	17
Comanche	49	0
Cotton	4	0
Craig	7	0
Creek	55	3
Custer	5	0
Delaware	50	0
Dewey	1	0
Garfield	6	1
Garvin	10	0
Grady	11	0
Grant	2	0
Greer	49	4
Jackson	7	0
Jefferson	1	0
Kay	43	3
Kingfisher	5	0
Kiowa	1	0
Latimer	4	1
Le Flore	3	0
Lincoln	11	0
Logan	7	0
Love	2	0
Major	1	0

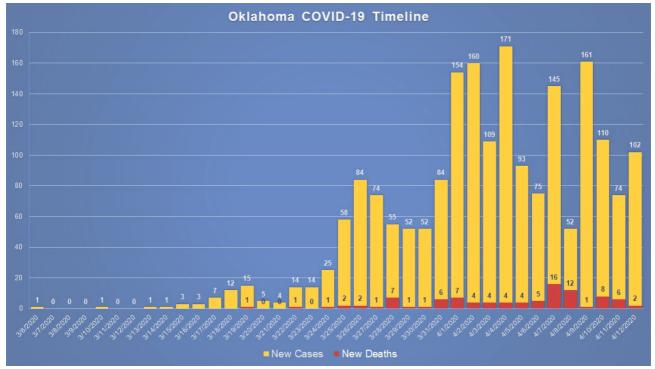
County	Cases	Deaths
Marshall	1	0
Mayes	14	2
McClain	18	0
McCurtain	3	0
Murray	1	0
Muskogee	21	2
Noble	6	0
Nowata	10	0
Okfuskee	1	0
Oklahoma	435	19
Okmulgee	13	0
Osage	50	7
Ottawa	18	0
Pawnee	26	2
Payne	28	0
Pittsburg	8	0
Pontotoc	9	0
Pottawatomie	26	3
Rogers	25	0
Seminole	7	1
Sequoyah	9	2
Stephens	14	1
Texas	3	0
Tillman	1	0
Tulsa	332	18
Wagoner	69	4
Washington	104	2
Woodward	1	0
Total	1,970	96

<sup>\*</sup> Community spread is defined as the spread of an illness for which the source of infection is unknown. For purposes of our COVID-19 reporting, we are highlighting the counties that contain a positive case.

Footnote: As additional information is obtained through the investigation process, today's table includes corrections for Garvin, McClain, and Osage counties which were reduced by one case due to case duplication and residence clarification.

Counties highlighted in yellow on the map above indicate a death in that county.





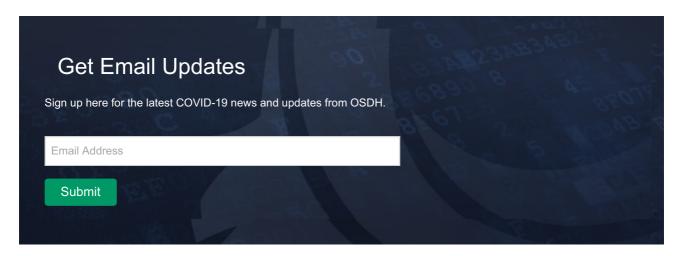
Data Source: Acute Disease Service, Oklahoma State Department of Health. \*As of 2020-04-12 at 7:00 AM.







WHAT YOU SHOULD KNOW KN95 RESPIRATOR



Tweets by HealthyOklahoma

About | Accessibility | Contact | Policies

Copyright © 2020 State of Oklahoma