



 \equiv



Situation

.

ATTENTION: All test results conducted through the OSDH public health laboratory are sent to the ordering physician or submitting clinical facility. Results will not be provided by phone, nor will the status of the pending test be advised by phone. If test results are positive, public health officials initiate an investigation, which results in notifying the patient and provider to conduct the case investigation and contact tracing.

Current Situation

COVID-19 is a virus identified as the cause of an outbreak of respiratory illness first detected in Wuhan City, Hubei Province, China in 2019 and has since spread globally into a pandemic. Symptoms of COVID-19 include fever, cough, and shortness of breath. While roughly 80% of cases report mild symptoms, some progress into severe pneumonia and multi-organ failure and can lead to death. Current data indicates the risk of death for those contracting COVID-19 notably increases for individuals above the age of 60 or for individuals with autoimmune conditions. On January 11, 2020, the first set of individuals in the <u>United States</u> tested positive for COVID-19. The virus has since spread across all 50 states and the number of individuals testing positive for COVID-19 continues to rapidly grow each day.

COVID-19 Oklahoma Test Results

Cases	2,184
*Total Cumulative Negative Specimens	26,085
*Total Cumulative Number of Specimens to Date	28,225
Total Cumulative Hospitalizations	488
Deaths	108

^{*}The total includes laboratory information provided to OSDH at the time of the report. Total counts may not reflect unique individuals.

COVID-19 Cases by Testing Laboratory

Laboratory	Cases
Diagnostic Laboratory of Oklahoma	379
State Public Health Laboratory	252
Other	1,553
Total	2,184

COVID-19 Cases by Age Grouping

Age Group, Years	COVID-19 Cases	Deaths	
00-04	21	0	
05-17	35	0	
18-35	387	3	
36-49	450	3	
50-64	561	14	
65+	730	88	
Total	2,184	108	
Age Range: 0-102 yrs	Median Age: 56		

COVID-19 Cases by Gender

Gender	Cases	Deaths
Female	1,203	50
Male	981	58
Total	2,184	108

COVID-19 Cases by County

County	Cases	Deaths
Adair	28	2

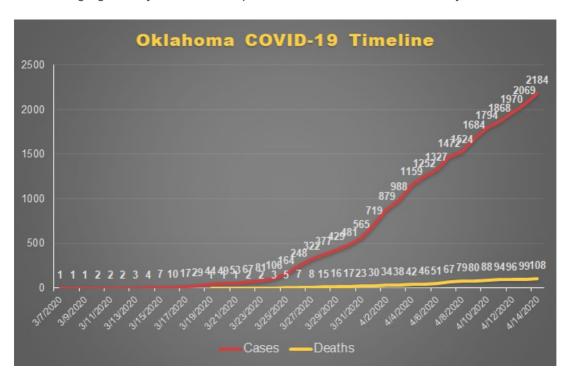
County	Cases	Deaths
Alfalfa	1	0
Atoka	1	0
Beaver	1	0
Beckham	1	0
Bryan	4	0
Caddo	10	0
Canadian	62	3
Carter	1	0
Cherokee	20	1
Choctaw	3	0
Cleveland	277	17
Comanche	52	0
Cotton	5	0
Craig	9	0
Creek	60	3
Custer	7	0
Delaware	71	0
Dewey	1	0
Garfield	7	1
Garvin	10	0
Grady	12	0
Grant	2	0
Greer	49	4
Jackson	7	0
Jefferson	1	0
Johnston	2	0
Kay	45	4
Kingfisher	6	0
Kiowa	2	0
Latimer	4	1
Le Flore	3	0
Lincoln	10	0
Logan	7	0

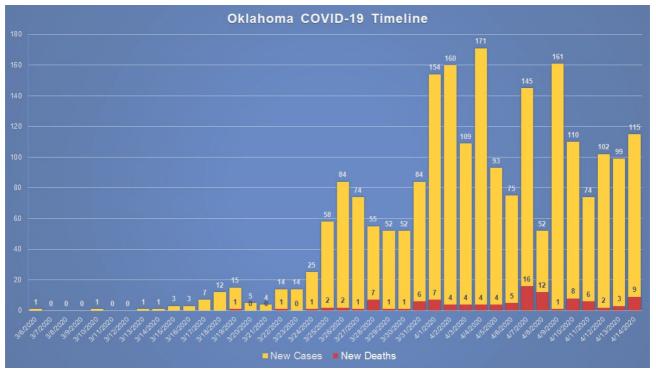
County	Cases	Deaths
Love	2	0
Major	2	1
Marshall	1	0
Mayes	14	3
McClain	18	0
McCurtain	6	0
Murray	1	0
Muskogee	25	2
Noble	6	0
Nowata	11	0
Okfuskee	1	0
Oklahoma	474	19
Okmulgee	14	0
Osage	59	8
Ottawa	22	0
Pawnee	27	2
Payne	28	0
Pittsburg	11	1
Pontotoc	10	1
Pottawatomie	28	3
Rogers	28	1
Seminole	7	1
Sequoyah	11	2
Stephens	15	1
Texas	6	0
Tillman	1	0
Tulsa	358	19
Wagoner	98	5
Washington	118	3
Woodward	1	0
Total	2,184	108

^{*} Community spread is defined as the spread of an illness for which the source of infection is unknown. For purposes of our COVID-19 reporting, we are highlighting the counties that contain a positive case.

Footnote: As additional information is obtained through the investigation process, today's table includes corrections for Garvin, McClain, and Osage counties which were reduced by one case due to case duplication and residence clarification.

Counties highlighted in yellow on the map above indicate a death in that county.





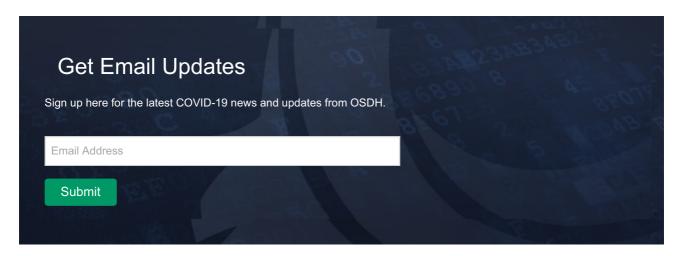
Data Source: Acute Disease Service, Oklahoma State Department of Health. *As of 2020-04-14 at 7:00 AM.







WHAT YOU SHOULD KNOW KN95 RESPIRATOR



Tweets by HealthyOklahoma

About | Accessibility | Contact | Policies

Copyright © 2020 State of Oklahoma