

Situation



ATTENTION: All test results conducted through the OSDH public health laboratory are sent to the ordering physician or submitting clinical facility. Results will not be provided by phone, nor will the status of the pending test be advised by phone. If test results are positive, public health officials initiate an investigation, which results in notifying the patient and provider to conduct the case investigation and contact tracing.

Current Situation

COVID-19 is a virus identified as the cause of an outbreak of respiratory illness first detected in Wuhan City, Hubei Province, China in 2019 and has since spread globally into a pandemic. Symptoms of COVID-19 include fever, cough, and shortness of breath. While roughly 80% of cases report mild symptoms, some progress into severe pneumonia and multi-organ failure and can lead to death. Current data indicates the risk of death for those contracting COVID-19 notably increases for individuals above the age of 60 or for individuals with autoimmune conditions. On January 11, 2020, the first set of individuals in the United States tested positive for COVID-19. The virus has since spread across all 50 states and the number of individuals testing positive for COVID-19 continues to rapidly grow each day.

Additional data is available for review in the Executive Order Report.

COVID-19 Oklahoma Test Results

Cases	2,357
*Total Cumulative Negative Specimens	28,542
*Total Cumulative Number of Specimens to Date	30,795
Currently Hospitalized	236
Total Cumulative Hospitalizations	528
Deaths in Past 24 hours	3
Total Cumulative Deaths	131

^{*}The total includes laboratory information provided to OSDH at the time of the report. Total counts may not reflect unique individuals.

COVID-19 Cases by Testing Laboratory

Laboratory	Cases
Diagnostic Laboratory of Oklahoma	395
State Public Health Laboratory	311
Other	1,651
Total	2,357

COVID-19 Cases by Age Grouping

Age Group, Years	COVID-19 Cases	Deaths
00-04	22	0
05-17	41	0
18-35	426	5
36-49	483	3
50-64	597	15
65+	788	108
Total	2,357	131
Age Range: 0-102 yrs	Median Age: 56	Median Age: 74

COVID-19 Cases by Gender

Gender	Cases	Deaths
Female	1,311	60
Male	1,046	71
Total	2,357	131

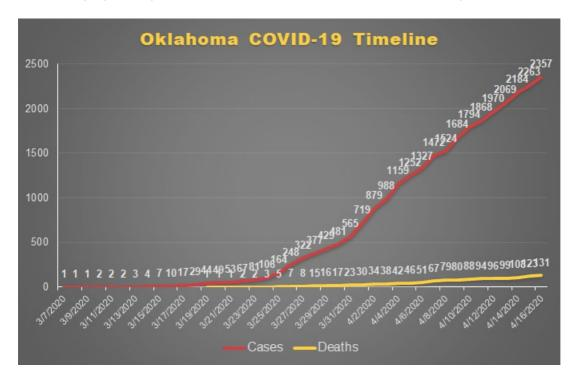
COVID-19 Cases by County

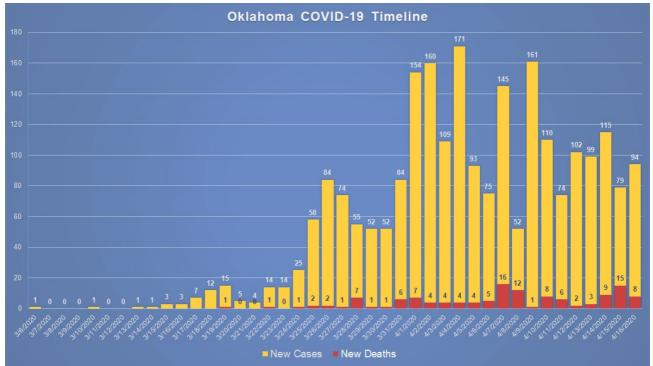
COVID-19	Cases by County	
County	Cases	Deaths
Adair	29	3
Alfalfa	1	0
Atoka	1	0
Beaver	1	0
Beckham	2	0
Bryan	5	0
Caddo	48	2
Canadian	65	3
Carter	1	0
Cherokee	22	1
Choctaw	3	0
Cleveland	301	21
Comanche	57	0
Cotton	5	0
Craig	7	0
Creek	58	3
Custer	7	0
Delaware	74	2
Dewey	2	0
Garfield	9	1
Garvin	10	0
Grady	16	1
Grant	2	0
Greer	50	4
Jackson	6	0
Jefferson	1	0
Johnston	2	0
Kay	46	4
Kingfisher	6	0
Kiowa	2	0
Latimer	4	1

County	Cases	Deaths
Le Flore	5	0
Lincoln	11	0
Logan	8	0
Love	2	0
Major	2	1
Marshall	1	0
Mayes	19	3
McClain	20	0
McCurtain	7	0
Murray	2	0
Muskogee	25	3
Noble	6	0
Nowata	11	0
Okfuskee	1	0
Oklahoma	497	22
Okmulgee	14	0
Osage	61	8
Ottawa	24	0
Pawnee	28	2
Payne	34	0
Pittsburg	14	1
Pontotoc	10	1
Pottawatomie	32	3
Rogers	30	2
Seminole	7	1
Sequoyah	10	2
Stephens	15	1
Texas	9	1
Tillman	1	0
Tulsa	376	21
Wagoner	107	7
Washington	124	6
Woodward	1	0
Total	2,357	131

* Community spread is defined as the spread of an illness for which the source of infection is unknown. For purposes of our COVID-19 reporting, we are highlighting the counties that contain a positive case.

Counties highlighted in yellow on the map above indicate a death in that county.





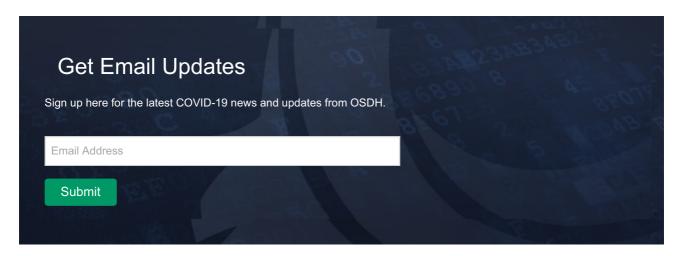
Data Source: Acute Disease Service, Oklahoma State Department of Health. *As of 2020-04-16 at 7:00 AM.







WHAT YOU SHOULD KNOW KN95 RESPIRATOR



Tweets by HealthyOklahoma

About | Accessibility | Contact | Policies

Copyright © 2020 State of Oklahoma