**≡** Section

#### INFORMATION ABOUT THE ONGOING NOVEL CORONAVIRUS OUTBREAK

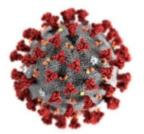
**1** INFORMATION FROM TN DEPT OF HEALTH ABOUT THE ONGOING NOVEL CORONAVIRUS OUTBREAK

♠ ) CEDEP ) Novel Coronavirus

# Coronavirus Disease (COVID-19)

COVID-19 Public Information Numbers: 833-556-2476 and 877-857-2945 Available 10 a.m. – 10 p.m. CDT Daily

PLEASE NOTE: COVID-19 is a reportable disease in Tennessee.



( coc

**Novel Coronavirus** 



Infectious agent: severe acute respiratory syndrome coronavirus2 (SARS-CoV-2)

Situation Summary: In December 2019, Chinese health authorities identified an outbreak of pneumonia associated with a novel, or new, coronavirus which has resulted in thousands of confirmed cases in China. Additional cases have been identified in a growing number of other international locations, including the United States. There are ongoing investigations to learn more. Click here to access CDC's COVID-19 webpage for the most up to date information: <a href="https://www.cdc.gov/coronavirus/2019-nCoV/index.html">https://www.cdc.gov/coronavirus/2019-nCoV/index.html</a>.

For Vendors wanting to provide their services to help the state respond: covid.ppevendors@tn.gov

For Donations:

COVID.PPEDONATIONS@tn.gov

#### TEMA's site for private sector PPE donations

https://www.tn.gov/tema/news/2020/3/23/private-sector-ppe-donations.html

Laboratory Type	Positive Test	Negative Tests	Total
State PH Lab	151	1,385	1,536
Non-State PH Lab	1,386	17,652	19,038
Total	1,537	19,037	20,574

<sup>\*</sup> Please note, these data are meant to provide a<u>rough estimate</u> of testing volume. Due to different source data, numbers may differ slightly from day to day.

<sup>\*\*</sup> Laboratory reports of positive cases are reported to metro and local health departments as soon as results are available. State numbers are updated at 2pm daily and there may be a lag in the reporting of cumulative numbers at the state level.

Hospitalizations	133
------------------	-----

Please note for hospitalizations: Information about hospitalization status is gathered at the time of diagnosis, therefore this information may be incomplete. This number indicates the number of patients that were *ever* hospitalized during their illness, it does not indicate the number of patients currently hospitalized.

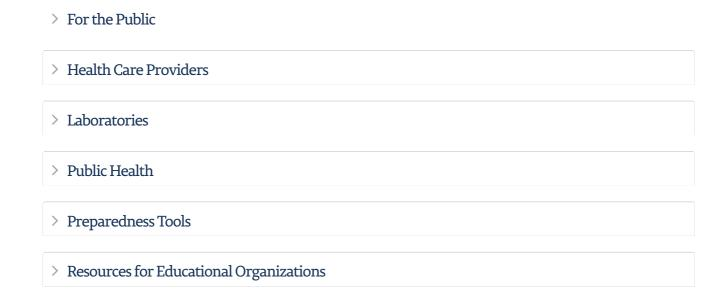
Fatalities		7	

Please note for deaths. Some deaths may be reported by health care providers, hospitals, medical examiners, local health departments, or others before they are included in the statewide count.

Age Ranges of Confirmed Cases		
0-10	17	
11-20	80	
21-30	380	
31-40	239	
41-50	262	
51-60	239	
61-70	176	
71-80	97	
80+	33	
Pending	14	
Total	1,537	

> County Case Count - Click here to expand.

## Click here for TDH Weekly Situation Summary



▼ Continue to scroll for more information.

> Resources for Congregate Care, Homeless, and Correctional Facilities

<sup>\*</sup> Data include both confirmed and presumptive positive cases of COVID-19 reported to TDH or tested by TDH since January 21, 2020. These figures are updated daily at 2 p.m. Central time and reflect all cases reported to TDH as of that time.

## Other Resources

- TDH Health Alert 01-23-20
- TDH Health Alert 01-29-20
- TDH Health Alert 02-28-20
- TDH Health Alert 03-06-20
- TDH Health Alert 03-11-20

#### Other Tennessee State Agencies

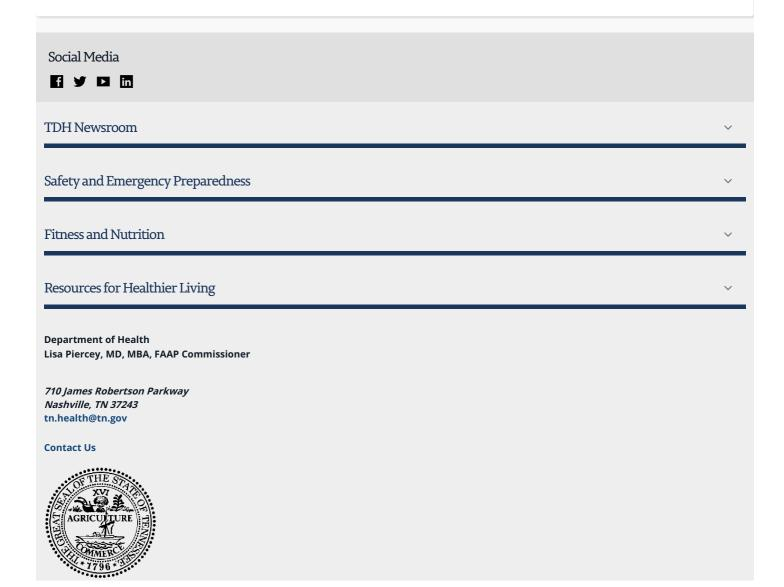
• TennCare Information About Coronavirus Webpage

#### Downloadable Prevention Posters:

Select a Language

### Downloadable Prevention Posters in Multiple Languages:

Select a Language







TN.gov Services TN.gov Directory Transparent TN Web Policies
About Tennessee Title VI Accessibility Help & Contact Survey