



Select Language

Powered by Google Translate



Coronavirus Data

DC COVID-19 Data for April 5, 2020

• Total Tested Overall: 7453

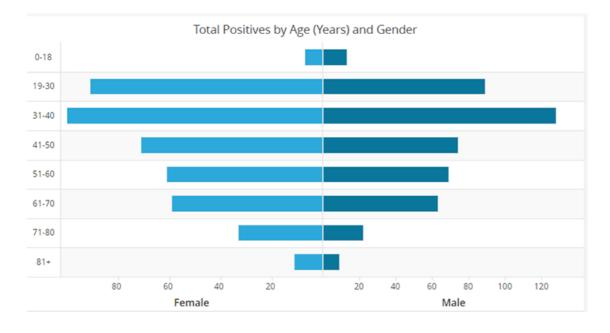
Total Positives: 1097Total Deaths: 24Total Recovered: 287

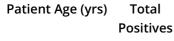
• Download copy of DC COVID-19 data

Other Data

- Public Safety Agency Data
- Human Services Agency Data
- Hospital Status Data

Below is the District's aggregated total of positive COVID-19 cases, sorted by age and gender.





Patient Gender

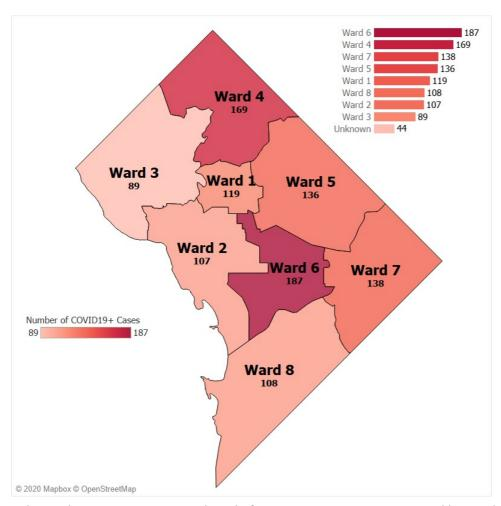
Female

Male

Unknown



All	1097	537	557	3
0-18	24	9	15	0
19-30	200	105	95	0
31-40	265	119	146	0
41-50	182	91	90	1
51-60	168	77	91	0
61-70	159	78	79	2
71-80	71	40	31	0
81+	28	18	10	0



Below is the District's aggregated total of positive COVID-19 cases, sorted by ward.

Ward	Total Positive Cases
1	119
2	107
3	89

4	169
5	136
6	187
7	138
8	108
Unknown	44

April 4, 2020

• Total Tested Overall: 6834

Total Positives: 998Total Deaths: 22Total Recovered: 258

• Download copy of DC COVID-19 data

- Total Tested Overall: 6438
- Total Positives: 902
- Total Deaths: 21
- Total Recovered: 235
- Download copy of DC COVID-19 data

April 2, 2020

- Total Tested Overall: 5584
- Total Positives: 757
- Total Deaths: 15
- Total Recovered: 206
- Download Copy of DC COVID-19 Data

April 1, 2020

- Number of people tested overall: 5,070
- Total positives: 653
- Number of deaths: 12
- Number of people who have recovered: 173
- Download Copy of DC COVID-19 Data

March 31, 2020

- Number of people tested overall: 4,398
- Total positives: 586
- Number of deaths: 11
- Number of people who have recovered: 142
- Download Copy of DC COVID-19 Data

March 30, 2020

DC Public Health Laboratory and Outside Laboratory Coronavirus Testing Metrics

- Number of people tested overall: 3759
- Number of PHL positives: 76
- Number of commercial lab positives: 419
- Number of PHL negatives: 204
- Number of commercial lab negatives: 3058
- Number of PHL tests in progress: 2
- Number of deaths: 9
- Number of people who have recovered: 121
- Download a Copy of COVID-19 Data to Date

Other Data

- Public Safety Agency Data
- Hospital Status Data

March 29, 2020

DC Public Health Laboratory and Outside Laboratory Coronavirus Testing Metrics

- Number of people tested overall: 3085
- Number of PHL positives: 63
- Number of commercial lab positives: 338

- Number of PHL negatives: 178
- Number of commercial lab negatives: 2504
- Number of PHL tests in progress: 2
- Number of deaths: 9
- Number of people who have recovered: 106

March 28, 2020

DC Public Health Laboratory and Outside Laboratory Coronavirus Testing Metrics as of 7:45 pm

- Number of people tested overall: 2812
- Number of PHL positives: 58
- Number of commercial lab positives: 284
- Number of PHL negatives: 168
- Number of commercial lab negatives: 2301
- Number of PHL tests in progress: 1
- Number of deaths: 5
- Number of people who have recovered: 66

March 27, 2020

DC Public Health Laboratory and Outside Laboratory Coronavirus Testing Metrics as of 8:30 pm

- Number of people tested overall: 2516
- Number of PHL positives: 47
- Number of commercial lab positives: 257
- Number of PHL negatives: 168
- Number of commercial lab negatives: 2043
- Number of PHL tests in progress: 1
- Number of deaths: 4
- Number of people who have recovered: 51

March 26, 2020

Numbers as of 7pm on Thursday, March 26, 2020.

- Number of people tested overall: 2,166
- Number of PHL positives: 43
- Number of commercial lab positives: 224
- Number of PHL negatives: 140
- Number of commercial lab negatives: 1,757
- Number of PHL tests in progress: 2
- Number of Deaths: 3
- Number of People who have Recovered: 49

March 25, 2020

- Number of people tested overall: 1858
- Number of PHL positives: 38
- Number of commercial lab positives: 193
- Number of PHL negatives: 123
- Number of commercial lab negatives: 1503
- Number of PHL tests in progress: 1
- Number of Deaths: 3
- Number of People who have Recovered: 21

March 24, 2020

- Number of people tested overall: 1609
- Number of PHL positives: 37
- Number of commercial lab positives: 146
- Number of PHL negatives: 118
- Number of commercial lab negatives: 1305
- Number of PHL tests in progress: 3
- Number of Deaths: 2
- Number of People who have Recovered: 17
- Public Safety Agency Data
- Hospital Status Data

March 23, 2020

- Number of people tested overall: 1334
- Number of PHL positives: 36
- Number of commercial lab positives: 101
- Number of PHL negatives: 116
- Number of commercial lab negatives: 1079
- Number of PHL tests in progress: 2
- Number of Deaths: 2
- Number of People who have Recovered: 17
- Public Safety Agency Data
- DC Health Hospital Data

March 22, 2020

- Number of people tested overall:1229
- Number of PHL positives: 35
- Number of commercial lab positives: 81
- Number of PHL negatives: 110
- Number of commercial lab negatives:1003
- Number of PHL tests in progress: 0
- Number of deaths: 2

March 21, 2020

Number of people tested overall: 1055

- Number of PHL positives: 32
- Number of commercial lab positives: 66
- Number of PHL negatives: 108
- Number of commercial lab negatives: 849
- Number of PHL tests in progress: 0

March 20, 2020

Number of people tested overall:

- Number of PHL positives: 23
- Number of commercial lab positives: 54
- Number of PHL negatives:104
- Number of commercial lab negatives:
- Number of PHL tests in progress: 0

^{*}Updates and additional data are forthcoming.

March 19, 2020

DC Public Health Laboratory and Outside Laboratory Coronavirus Testing Metrics as of 8 pm.

- Number of people tested overall: 573
- Number of PHL positives: 20
- Number of commercial lab positives: 51
- Number of PHL negatives:100
- Number of commercial lab negatives: 401
- Number of PHL tests in progress: 1

March 18, 2020

- Number of people tested overall: 203
- Number of PHL positives: 14
- Number of commercial lab positives: 25
- Number of PHL negatives: 90
- Number of commercial lab negatives: 63
- Number of PHL tests in progress: 11

Details on New Cases from 3/18:

- 22-year-old female
- 23-year-old male
- 25-year-old female
- 30-year-old male
- 36-year-old male
- 50-year-old male
- 59-year-old male
- 65-year-old female

March 17, 2020

- Number of people tested overall: 170
- Number of PHL positives: 11
- Number of commercial lab positives: 20
- Number of PHL negatives: 75
- Number of commercial lab negatives: 63
- Number of PHL tests in progress: 1

March 16, 2020

- Number of people tested overall: 126
- Number of PHL positives: 10
- Number of commercial lab positives: 12
- Number of PHL negatives: 70
- Number of commercial lab negatives: 34
- Number of PHL tests in progress: 0

As of March 15, 2020

- Number of people tested overall: 120
- Number of PHL positives: 10
- Number of commercial lab positives: 7
- Number of PHL negatives: 65
- Number of commercial lab negatives: 31
- Number of PHL tests in progress: 7

As of March 14, 2020

- Number of people tested overall: 115
- Number of PHL positives: 9
- Number of commercial lab positives: 7
- Number of PHL negatives: 49
- Number of commercial lab negatives: 30
- Number of PHL tests in progress: 20

As of March 13:

- Number of people tested overall: 69
- Number of PHL positives: 8*
- Number of commercial lab positives: 2
- Number of PHL negatives: 49
- Number of PHL tests in progress: 10
- *This number includes: presumptive positives (6); and CDC confirmed positives (2)

As of March 11:

• Number of positive results: 10

As of March 9:

• Number of positive results: 4

As of March 7:

• Number of positive results: 2



Additional Websites

Resources

CDC

Guides

US State Department

Videos

DC Health

HSEMA

Mayor

OTR

Accessibility Privacy & Terms