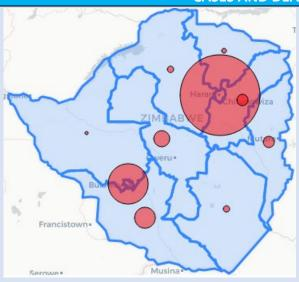


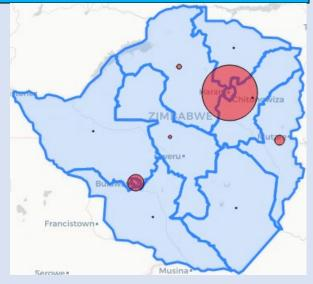
Zimbabwe Covid-19 SitRep 01/10/2020

HIGHLIGHTS TODAY

- 12 New Cases and No Deaths reported in the last 24 hours. (7 day rolling average* for new cases goes down to 14 from 16 yesterday).
- 1039 PCR tests done today (positivity for today was 1.2%)
- All 12 are local cases
- 9 total new recoveries reported: National Recovery rate stands at 80% today and Active cases go up to 1310 today
- As of 1 October 2020, Zimbabwe has now recorded 7850 Cases 6312 recoveries and 228 Deaths.

CASES AND DEATHS DISTRIBUTION

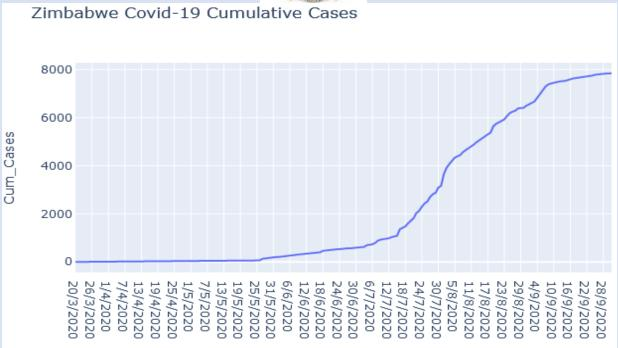


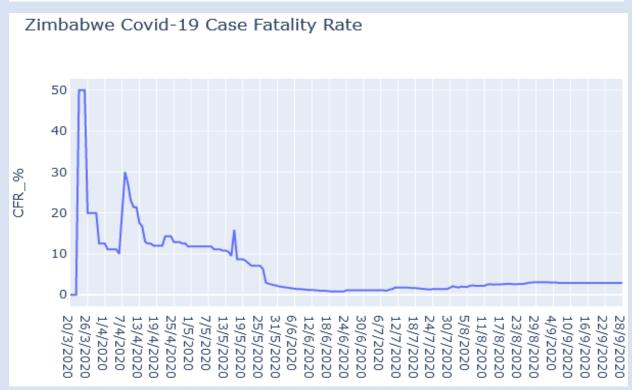


Province	PCR Tests	Cum Cases	Recovered Cases	Active	Deaths
		(New)	(New)	Cases	(New)
Bulawayo	135	1452(5)	1306(2)	102	44(0)
Harare	755	3252(0)	2006(0)	1125	121(0)
Manicaland	0	481(3)	437(4)	22	22(0)
Mash Cent	0	205(0)	197(0)	4	4(0)
Mash East	0	394(3)	385(3)	5	4(0)
Mash West	0	331(0)	282(0)	37	12(0)
Midlands	32	591(0)	582(0)	0	9(0)
Masvingo	0	231(0)	228(0)	1	2(0)
Mat North	0	135(0)	128(0)	4	3(0)
Mat South	117	778(1)	761(0)	10	7(0)
Total	1039	7850(12)	6312(9)	1310	228(0)

^{*}Provinces with new cases but zero PCR tests conducted received results from NMRL,NTBRL and Lancet







COMMENTS

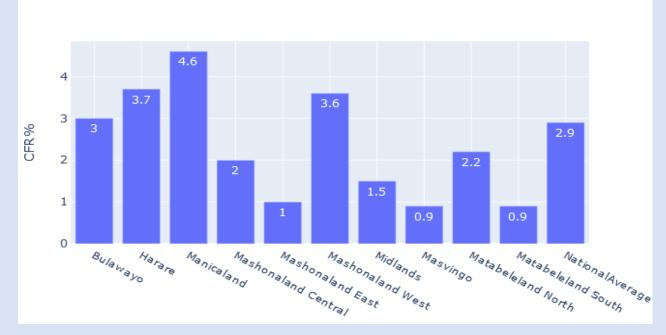
- Cumulative cases curve flattening
- National Case fatality Rate now stands at 2.9 % as at 01/10/20



PROVINCIAL ANALYTICS



Covid Cases Fatality Rate By Province



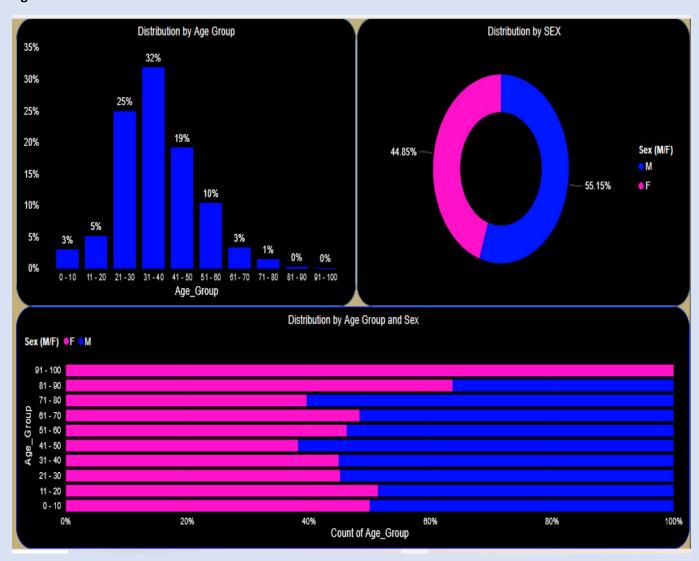
COMMENTS

- Harare has the highest number of cases per capita followed by Bulawayo and Matabeleland South
- Manicaland, Mash West, Bulawayo and Harare have case fatality ratios above the national average.



CHARACTERISTICS OF CASES

Age and Sex Distribution for Cases



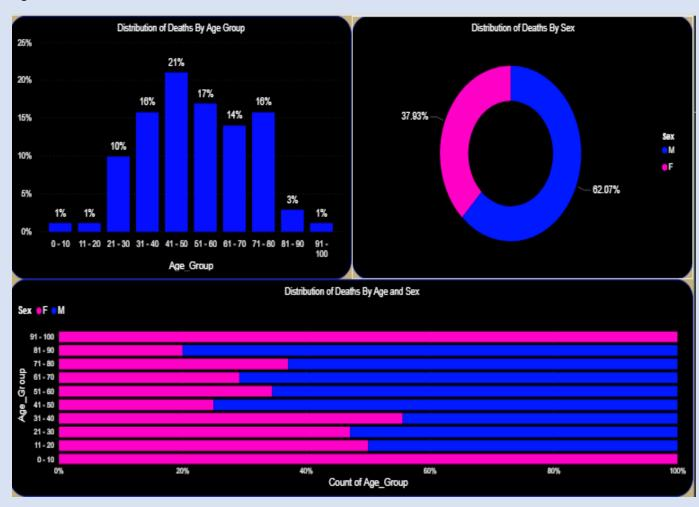
COMMENTS

- More males affected when compared to females
- Most Covid-19 cases are in the 20 40 years age groups(57%)
- There are more females affected as age rises



DEATHS ANALYSIS

Age and Sex Distribution of Deaths



COMMENTS

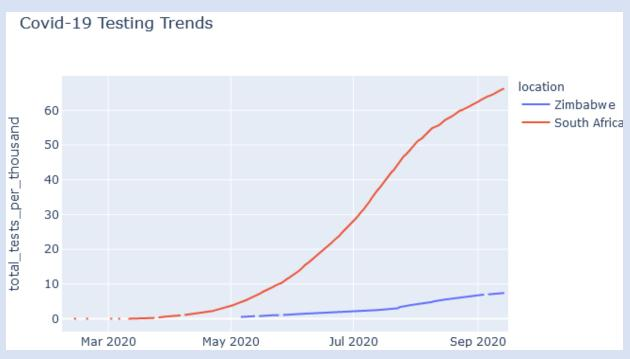
- Most Deaths are between 40 and 80 years of Age(68%)
- There are more deaths from males as age rises

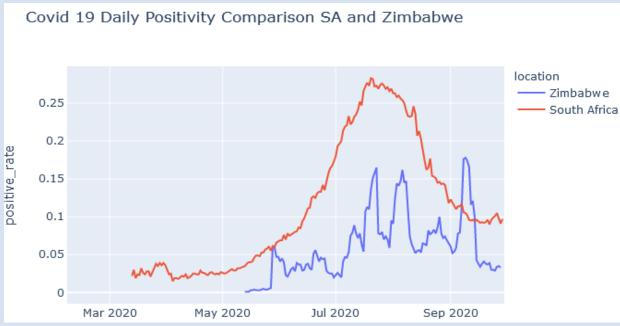
TESTING DATA

Test Type	Cumulative	
PCR	121 309	
RDT	107 101	



Testing Trends





COMMENTS

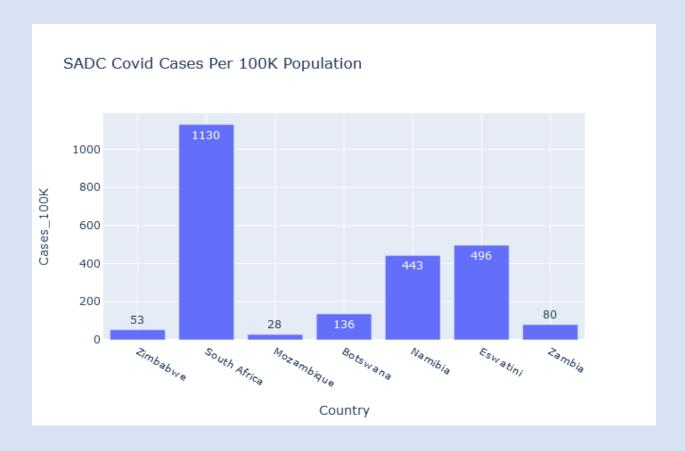
The Daily Positivity Comparison Data is as at 27/9/2020

*Testing rates data is not available for other SADC countries

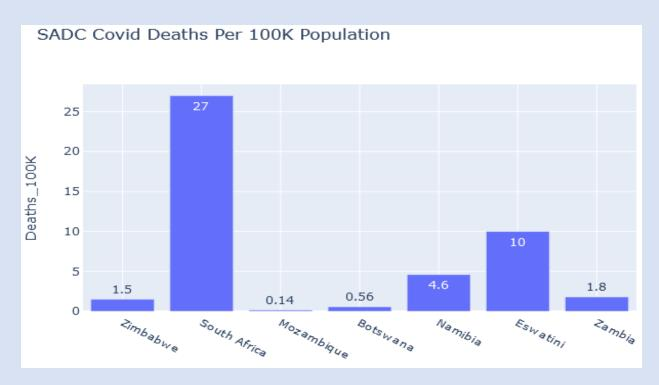


Regional Analyses

Country	Cumulative Cases	Cumulative Deaths
Zimbabwe	7850	228
South Africa	674339	16734
Mozambique	8278	61
Botswana	3712	16
Namibia	11265	121
Eswatini	5482	109
Zambia	14759	332







COMMENTS

 SA has now surpassed 670000 cases and has the highest cases and deaths per capita in the SADC region

#MaskUp #Social Distancing #Stay at Home # Lets Beat Corona

- *The Seven-Day Rolling average or moving average is used to take care of fluctuations in sample processing due by weekends or backlogs due to other operational issues. It is a mean of the last seven days' cases and it is calculated daily. It is used to highlight a finer trend of the variable being reported in this case New Covid-19 Cases in Zimbabwe.
- The Public is encouraged to keep following prevention guidelines from the Ministry of Health and Child Care



