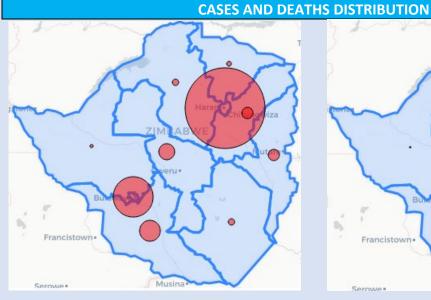
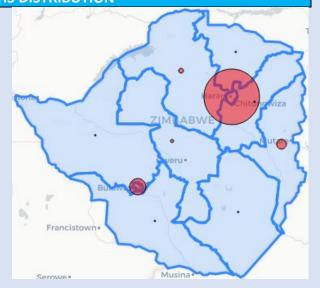


Zimbabwe Covid-19 SitRep 04/12/2020

HIGHLIGHTS TODAY

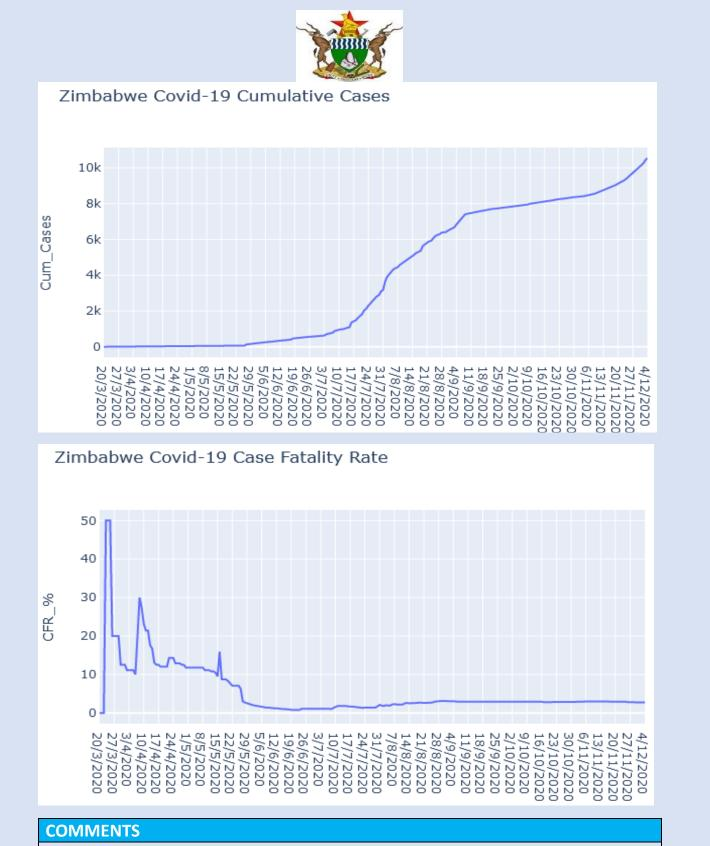
- **123** New Cases and **1** Death reported in the last 24 hours. (7 day rolling average* for new cases rises to 119 from 114 yesterday).
- 1722 PCR tests done today (Positivity today was 7.1%)
- 108 are local cases and 15 are returnees from SA(Death reported by Manicaland)
- 48 new recoveries reported: National Recovery rate stands at 83.5% and Active cases go up to 1568 today
- As of 04 December, Zimbabwe has now recorded 10547 Cases 8802 recoveries and 281 Deaths.





Province	PCR Tests	Cum Cases	Recovered Cases	Active	Deaths
		(New)	(New)	Cases	(New)
Bulawayo	482	2516(50)	1868(48)	566	82(0)
Harare	705	3483(0)	3143(0)	219	121(0)
Manicaland	188	597(21)	536(0)	38	27(1)
Mash Cent	22	249(3)	228(0)	16	5(0)
Mash East	78	551(8)	425(0)	121	5(0)
Mash West	19	507(12)	339(0)	156	12(0)
Midlands	79	882(15)	747(0)	125	10(0)
Masvingo	4	325(2)	295(0)	23	7(0)
Mat North	20	368(2)	333(0)	35	3(0)
Mat South	125	1069(10)	888(0)	169	9(0)
Total	1722	10547(123)	8802(48)	1568	280(1)

*Provinces with new cases but zero PCR tests conducted respectively received results from NMRL,NTBRL and Lancet

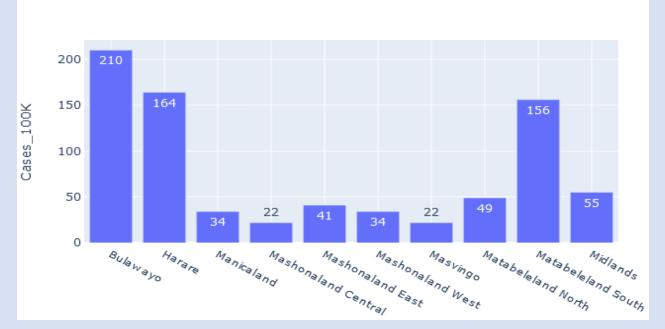


- Cumulative cases curve spiking
- National Case fatality Rate now stands at 2.7 % as at 04/12/20

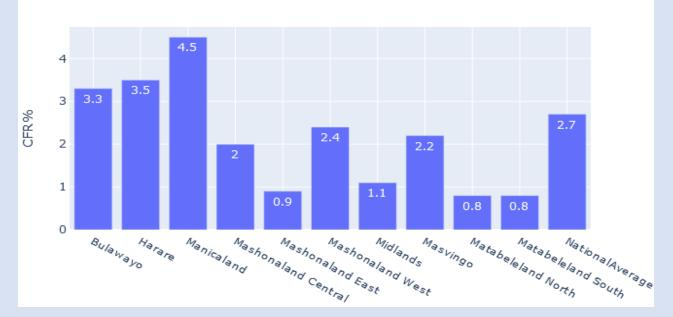


PROVINCIAL ANALYTICS





Covid Cases Fatality Rate By Province



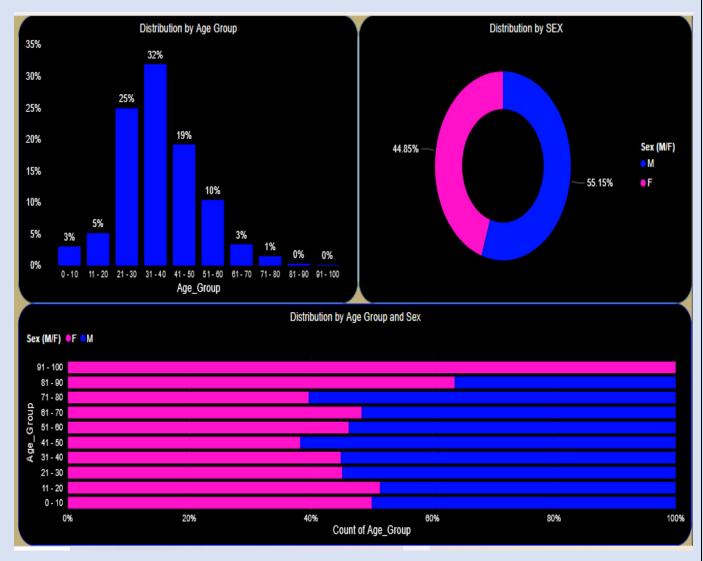
COMMENTS

- Harare and Bulawayo have the highest number of cases per capita followed by Matabeleland South
- Manicaland, Bulawayo and Harare have case fatality ratios above the national average.



CHARACTERISTICS OF CASES

Age and Sex Distribution for Cases



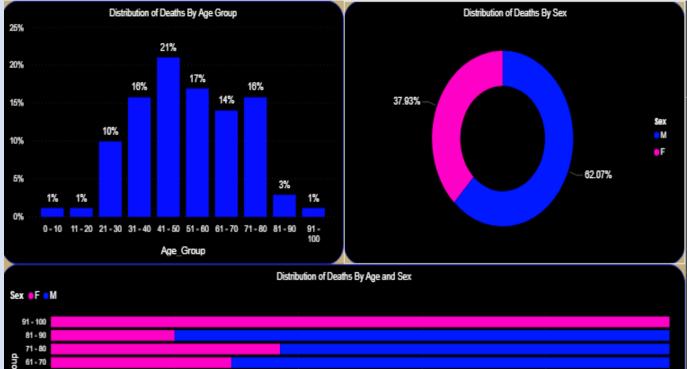
COMMENTS

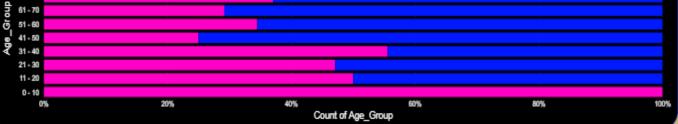
- More males affected when compared to females
- Most Covid-19 cases are in the 20 40 years age groups(57%)
- There are more females affected as age rises



DEATHS ANALYSIS

Age and Sex Distribution of Deaths





COMMENTS

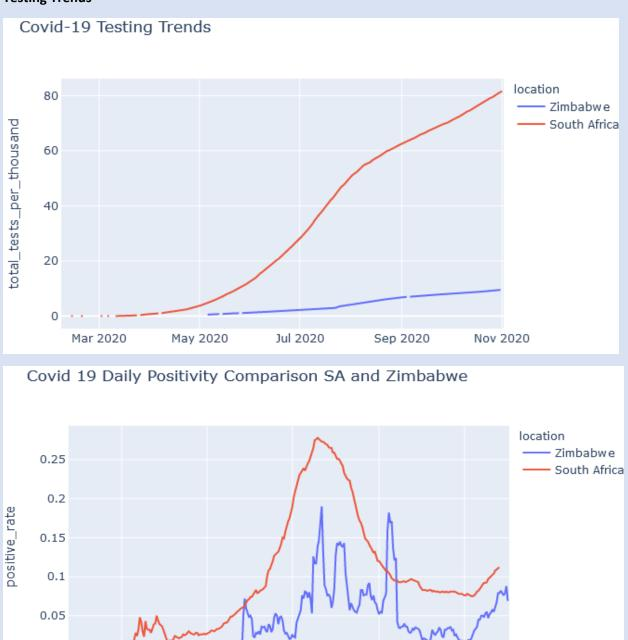
- Most Deaths are between 40 and 80 years of Age(68%)
- There are more deaths from males as age rises

TESTING DATA

Test Type	Cumulative
PCR	175 090
RDT	110 695



Testing Trends





0

Mar 2020



Jul 2020

Sep 2020

Nov 2020

*Testing rates data is not available for other SADC countries

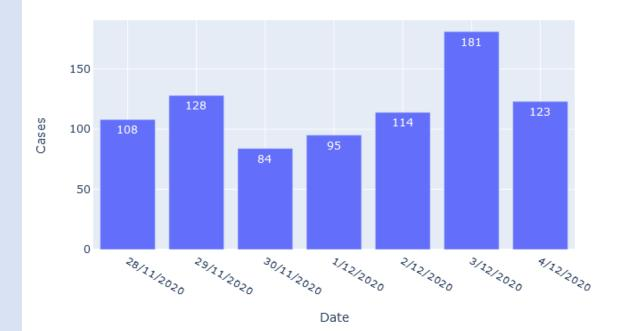
May 2020

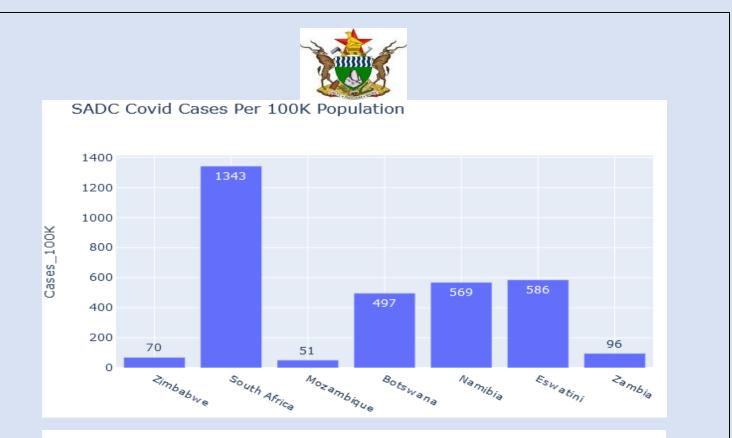


Regional Analyses

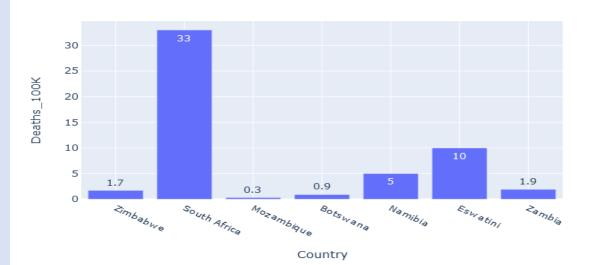
Country	Cumulative Cases	Cumulative Deaths
Zimbabwe	10547	281
South Africa	800872	21803
Mozambique	15918	132
Botswana	11531	34
Namibia	14599	151
Eswatini	6474	122
Zambia	17730	357

Zimbabawe Covid-19 Cases In Last Seven Days





SADC Covid Deaths Per 100K Population



COMMENTS

SA has now surpassed 800 000 cases and has the highest cases and deaths per capita in the SADC region

