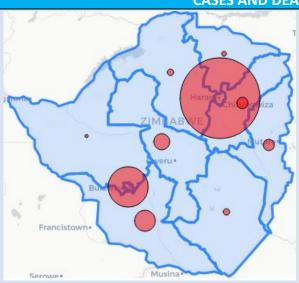


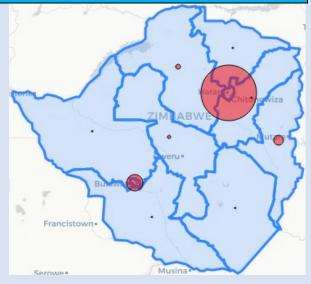
Zimbabwe Covid-19 SitRep 14/12/2020

HIGHLIGHTS TODAY

- 112 New Cases and 2 Deaths reported in the last 24 hours. (7 day rolling average* for new cases falls to 74 from 75 yesterday).
- 1626 PCR tests done today (Positivity today was 6.9%)
- All 112 are local cases
- 103 new recoveries reported: National Recovery rate stands at 84.1% and Active cases go up to 1495 today
- As of 14 December, Zimbabwe has now recorded 11358 Cases 9554 recoveries and 309 Deaths.

CASES AND DEATHS DISTRIBUTION

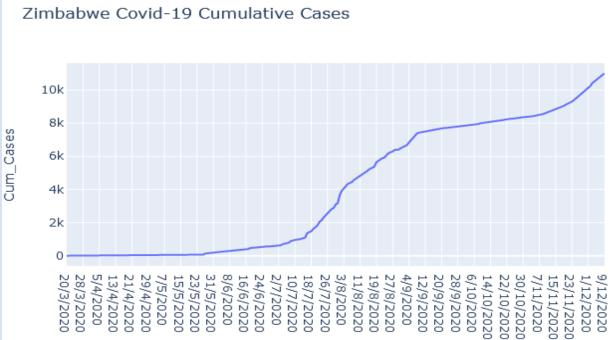


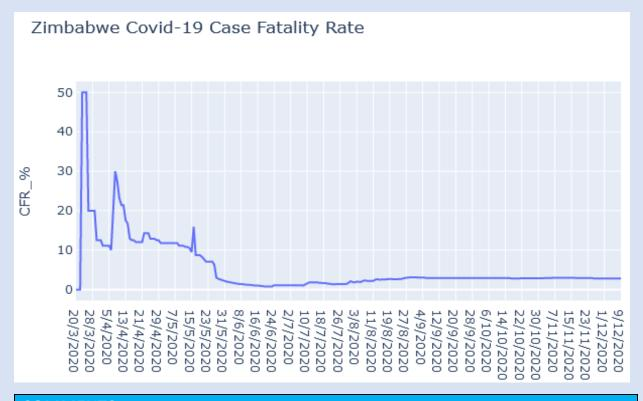


| Province | PCR Tests | Cum Cases | Recovered Cases | Active | Deaths |
|------------------|-----------|------------|-----------------|--------|--------|
| | | (New) | (New) | Cases | (New) |
| Bulawayo | 394 | 2888(52) | 2244(24) | 559 | 85(0) |
| Harare | 749 | 3503(5) | 3152(8) | 210 | 141(0) |
| Manicaland | 0 | 628(4) | 570(0) | 28 | 30(1) |
| Mash Cent | 16 | 265(3) | 233(0) | 27 | 5(0) |
| Mash East | 16 | 576(0) | 516(0) | 55 | 5(0) |
| Mash West | 15 | 542(5) | 339(0) | 191 | 12(0) |
| Midlands | 24 | 926(14) | 880(71) | 36 | 10(0) |
| Masvingo | 22 | 374(5) | 320(0) | 45 | 9(1) |
| Mat North | 29 | 463(0) | 341(0) | 119 | 3(0) |
| Mat South | 361 | 1193(24) | 959(0) | 225 | 9(0) |
| Total | 1626 | 11358(112) | 9554(103) | 1495 | 309(2) |

^{*}Provinces with new cases but zero PCR tests conducted respectively received results from NMRL,NTBRL and Lancet





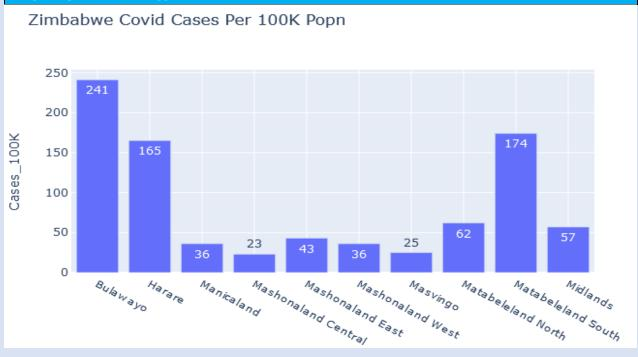


COMMENTS

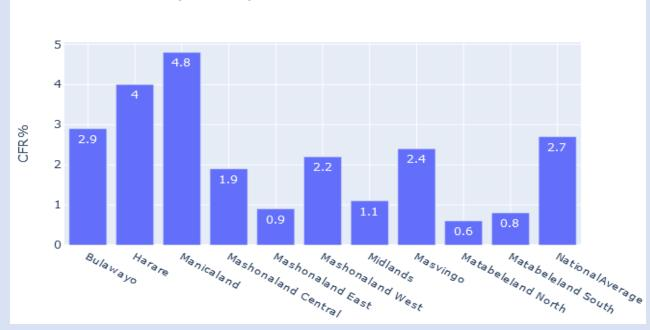
- Cumulative cases curve spiking
- National Case fatality Rate now stands at 2.7 % as at 14/12/20



PROVINCIAL ANALYTICS







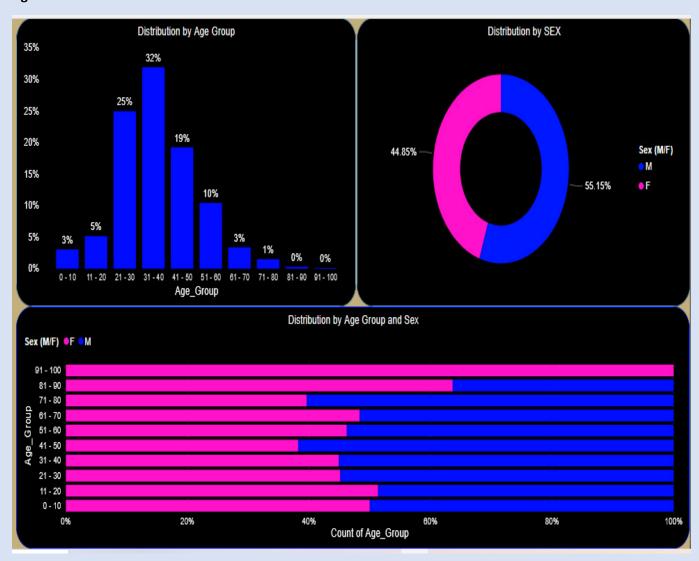
COMMENTS

- Harare and Bulawayo have the highest number of cases per capita followed by Matabeleland South
- Manicaland, Bulawayo and Harare have case fatality ratios above the national average.



CHARACTERISTICS OF CASES

Age and Sex Distribution for Cases



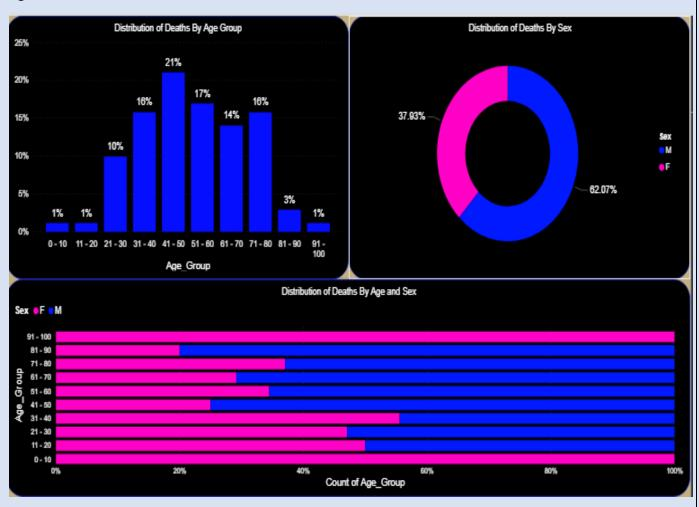
COMMENTS

- More males affected when compared to females
- Most Covid-19 cases are in the 20 40 years age groups(57%)
- There are more females affected as age rises



DEATHS ANALYSIS

Age and Sex Distribution of Deaths



COMMENTS

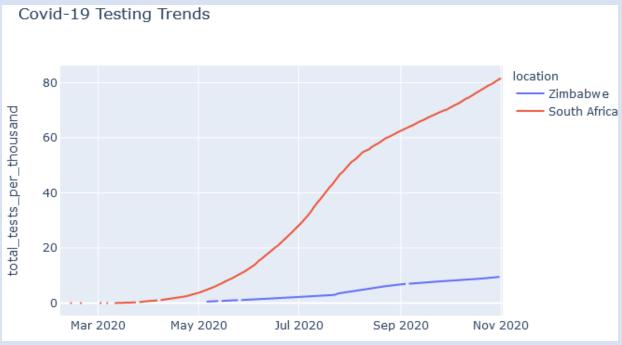
- Most Deaths are between 40 and 80 years of Age(68%)
- There are more deaths from males as age rises

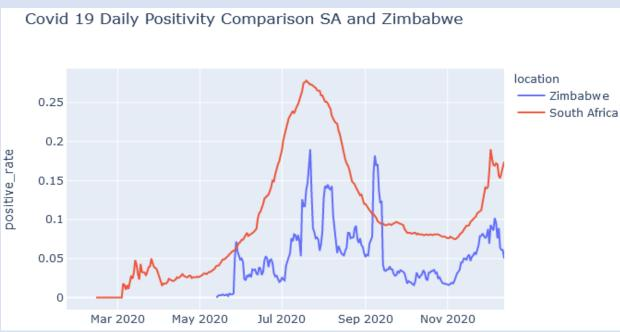
TESTING DATA

| Test Type | Cumulative | |
|-----------|------------|--|
| PCR | 189 315 | |
| RDT | 110 804 | |



Testing Trends





COMMENTS

• The Daily Positivity Comparison Data is as at 13/12/2020

*Testing rates data is not available for other SADC countries

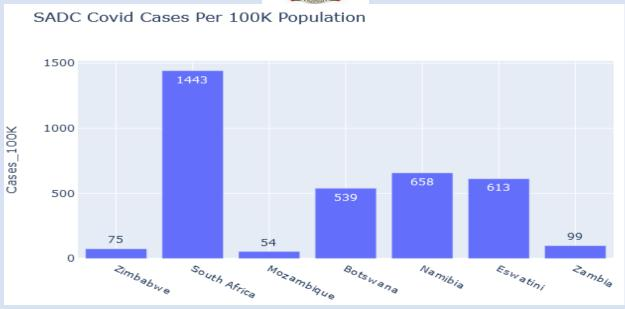


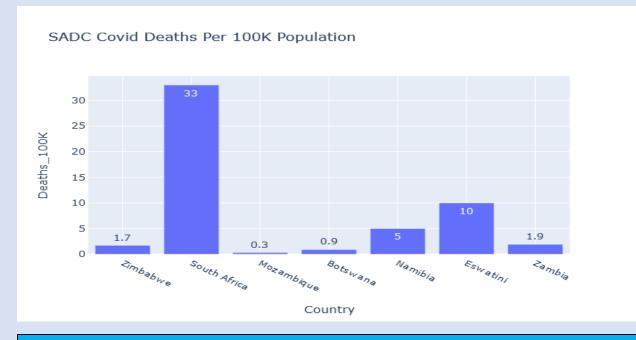
Regional Analyses

| Country | Cumulative Cases | Cumulative Deaths |
|--------------|------------------|-------------------|
| Zimbabwe | 11 358 | 309 |
| South Africa | 860964 | 23276 |
| Mozambique | 16954 | 142 |
| Botswana | 12501 | 37 |
| Namibia | 16726 | 163 |
| Eswatini | 6768 | 127 |
| Zambia | 18322 | 367 |









COMMENTS

 SA has now surpassed 860 000 cases and has the highest cases and deaths per capita in the SADC region



