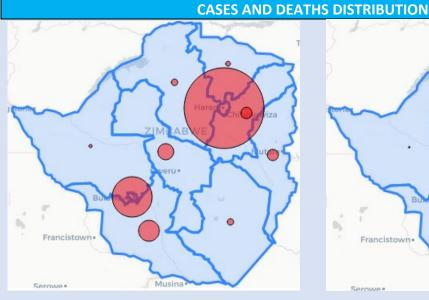
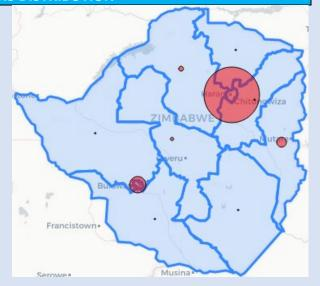


Zimbabwe Covid-19 SitRep 17/10/2020

HIGHLIGHTS TODAY

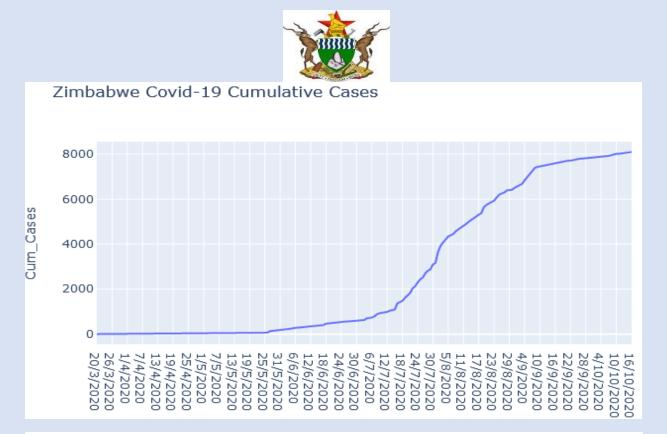
- **11** New Cases and **No** Deaths reported in the last 24 hours. (7 day rolling average* for new cases falls to 14 today from 15 yesterday).
- 804 PCR tests done today (Positivity today was 1.4%)
- 10 are local cases and 1 is a returnee from the DRC
- No new recoveries reported: National Recovery rate stands at 95% and Active cases go up to 206 today
- As of 17 October 2020, Zimbabwe has now recorded 8110 Cases 7673 recoveries and 231 Deaths.



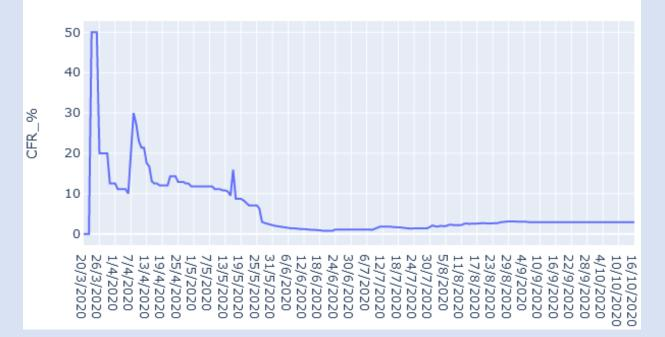


Province	PCR Tests	Cum Cases	Recovered Cases	Active	Deaths
		(New)	(New)	Cases	(New)
Bulawayo	123	1550(5)	1406(0)	97	47(0)
Harare	502	3287(1)	3143(0)	23	121(0)
Manicaland	85	504(5)	458(0)	24	22(0)
Mash Cent	0	208(0)	202(0)	2	4(0)
Mash East	0	412(0)	396(0)	12	4(0)
Mash West	0	350(0)	317(0)	21	12(0)
Midlands	6	644(0)	615(0)	20	9(0)
Masvingo	0	236(0)	231(0)	3	2(0)
Mat North	0	141(0)	136(0)	2	3(0)
Mat South	88	778(0)	769(0)	2	7(0)
Total	804	8110(11)	7673(0)	206	231(0)

*Provinces with new cases but zero PCR tests conducted respectively received results from NMRL,NTBRL and Lancet



Zimbabwe Covid-19 Case Fatality Rate



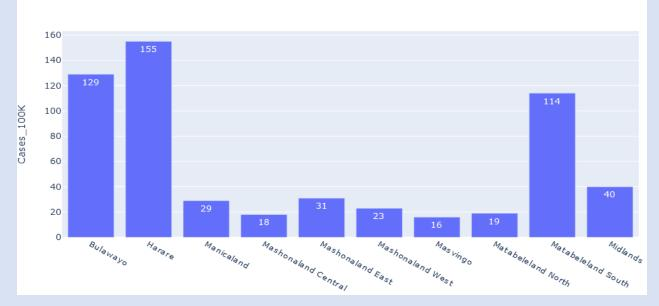
COMMENTS

- Cumulative cases curve flattening
- National Case fatality Rate now stands at 2.8 % as at 17/10/20

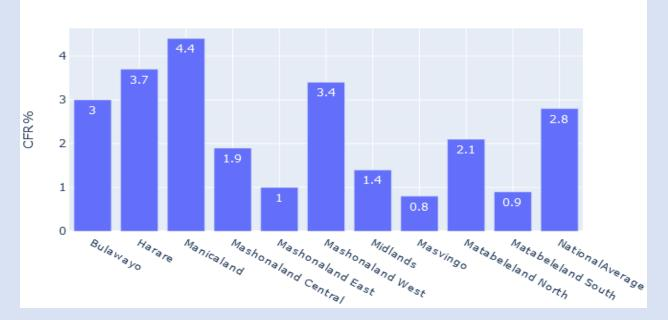


PROVINCIAL ANALYTICS





Covid Cases Fatality Rate By Province



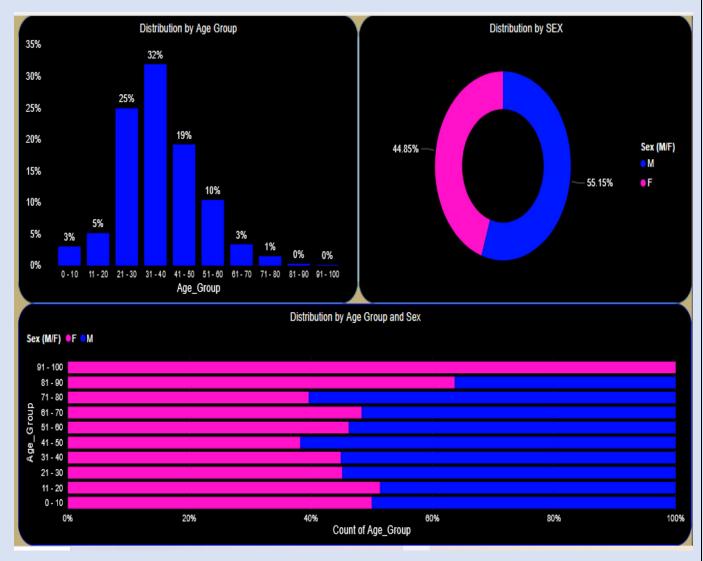
COMMENTS

- Harare has the highest number of cases per capita followed by Bulawayo and Matabeleland South
- Manicaland, Mash West, Bulawayo and Harare have case fatality ratios above the national average.



CHARACTERISTICS OF CASES

Age and Sex Distribution for Cases



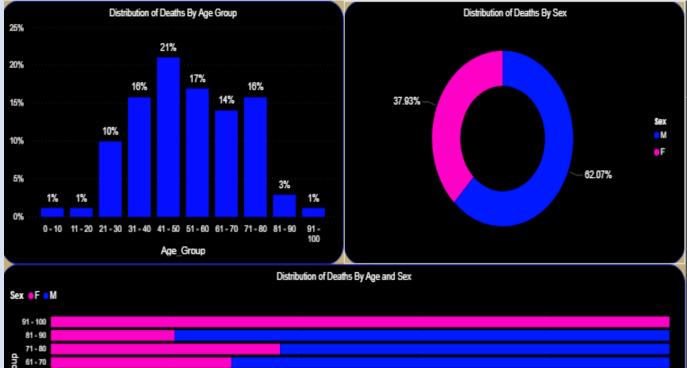
COMMENTS

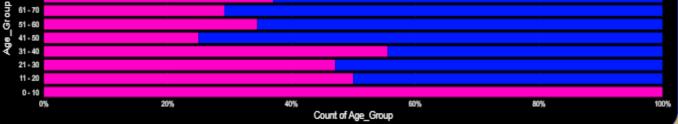
- More males affected when compared to females
- Most Covid-19 cases are in the 20 40 years age groups(57%)
- There are more females affected as age rises



DEATHS ANALYSIS

Age and Sex Distribution of Deaths





COMMENTS

- Most Deaths are between 40 and 80 years of Age(68%)
- There are more deaths from males as age rises

TESTING DATA

Test Type	Cumulative
PCR	131 400
RDT	108 965



Testing Trends





COMMENTS



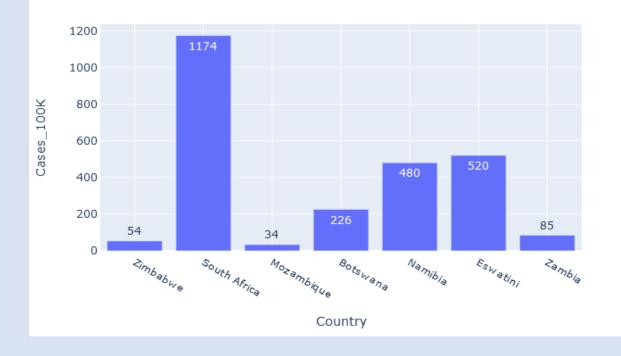
*Testing rates data is not available for other SADC countries



Regional Analyses

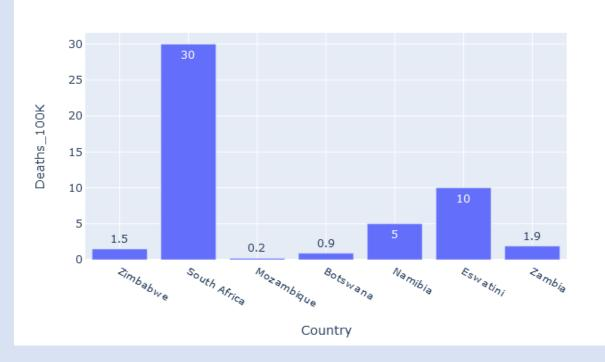
Country	Cumulative Cases	Cumulative Deaths
Zimbabwe	8110	231
South Africa	700203	18370
Mozambique	10612	73
Botswana	5242	20
Namibia	12215	131
Eswatini	5746	115
Zambia	15659	346

SADC Covid Cases Per 100K Population





SADC Covid Deaths Per 100K Population



COMMENTS

• SA has now surpassed 690000 cases and has the highest cases and deaths per capita in the SADC region

#MaskUp #Social Distancing #Stay at Home # Lets Beat Corona

- *The Seven-Day Rolling average or moving average is used to take care of fluctuations in sample processing due by weekends or backlogs due to other operational issues. It is a mean of the last seven days' cases and it is calculated daily. It is used to highlight a finer trend of the variable being reported in this case New Covid-19 Cases in Zimbabwe.
- The Public is encouraged to keep following MOHCC prevention guidelines



