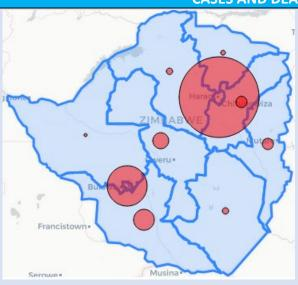


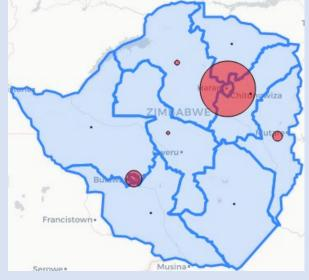
# Zimbabwe Covid-19 SitRep 28/10/2020

#### **HIGHLIGHTS TODAY**

- 5 New Cases and No Deaths reported in the last 24 hours. (7 day rolling average\* for new cases falls to 15 today from 18 yesterday).
- 571 PCR tests done today (Positivity today was 0.9%)
- All 5 are local cases
- 41 new recoveries reported: National Recovery rate stands at 94% and Active cases go down to 233 today
- As of 28 October 2020, Zimbabwe has now recorded 8320 Cases 7845 recoveries and 242 Deaths.

### **CASES AND DEATHS DISTRIBUTION**

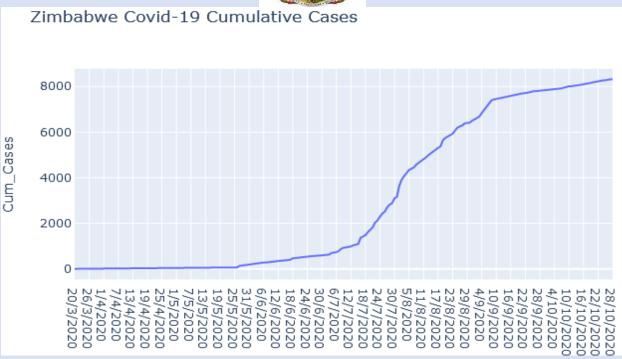


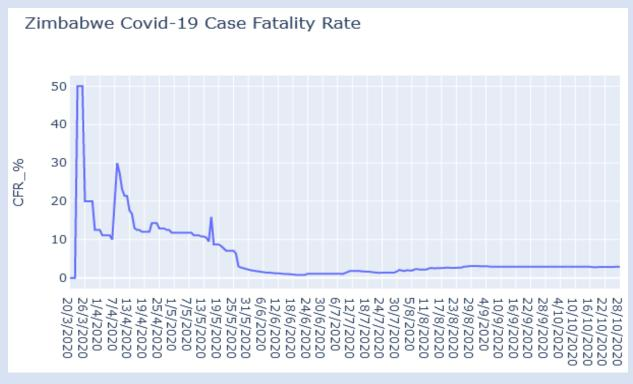


Province	PCR Tests	Cum Cases	Recovered Cases	Active	Deaths
		(New)	(New)	Cases	(New)
Bulawayo	127	1636(5)	1467(10)	114	52(0)
Harare	444	3322(0)	3143(0)	58	121(0)
Manicaland	0	525(0)	470(0)	32	23(0)
Mash Cent	0	208(0)	202(0)	2	4(0)
Mash East	0	414(0)	409(0)	1	4(0)
Mash West	0	352(0)	338(21)	2	12(0)
Midlands	0	674(0)	657(10)	8	9(0)
Masvingo	0	240(0)	234(0)	3	3(0)
Mat North	0	145(0)	139(0)	3	3(0)
Mat South	0	804(0)	786(0)	10	8(0)
Total	571	8320(5)	7845(41)	233	242(0)

<sup>\*</sup>Provinces with new cases but zero PCR tests conducted respectively received results from NMRL,NTBRL and Lancet





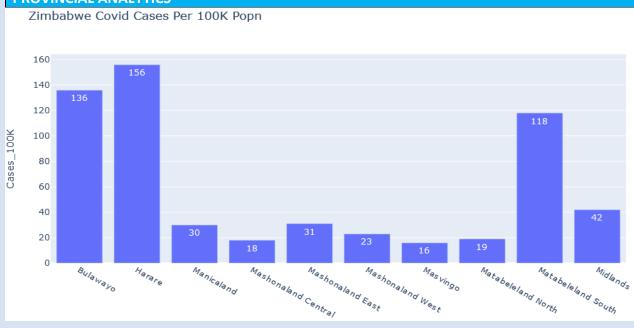


#### **COMMENTS**

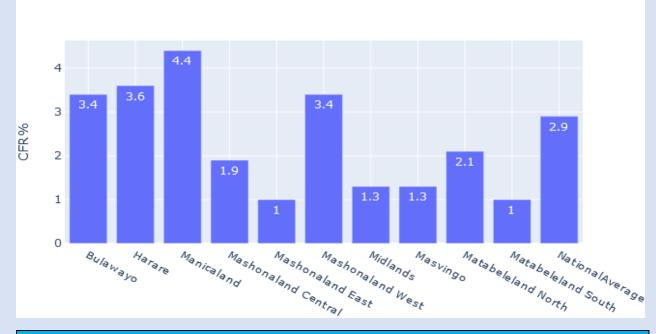
- Cumulative cases curve flattening
- National Case fatality Rate now stands at 2.9 % as at 28/10/20



#### **PROVINCIAL ANALYTICS**



# Covid Cases Fatality Rate By Province



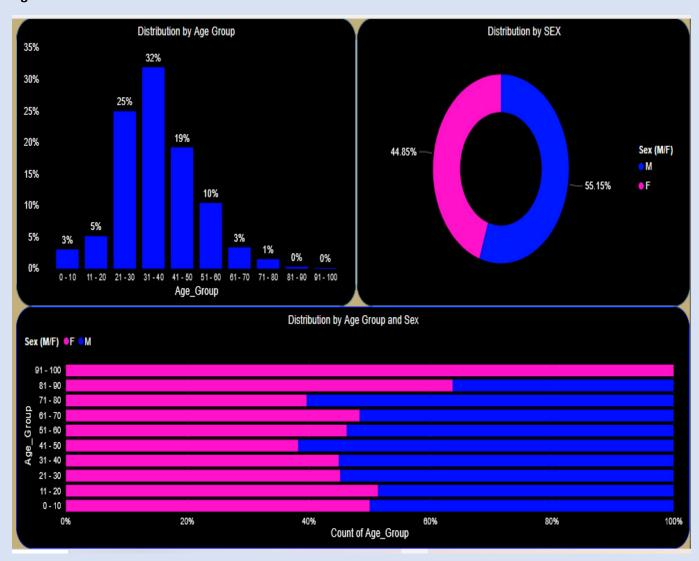
#### **COMMENTS**

- Harare has the highest number of cases per capita followed by Bulawayo and Matabeleland South
- Manicaland, Mash West, Bulawayo and Harare have case fatality ratios above the national average.



### **CHARACTERISTICS OF CASES**

### Age and Sex Distribution for Cases



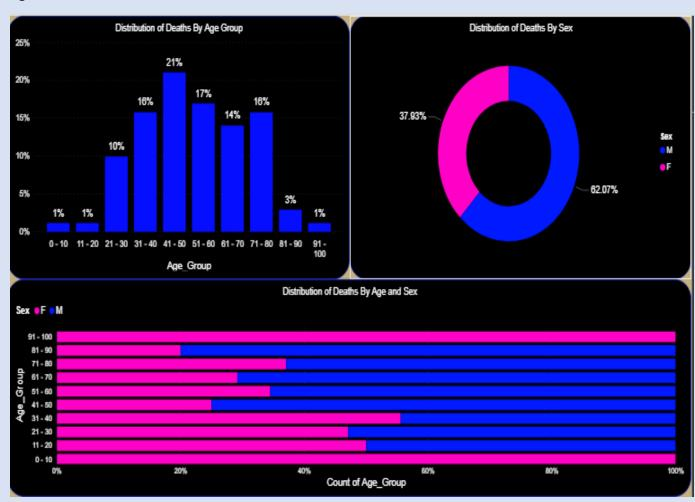
### **COMMENTS**

- More males affected when compared to females
- Most Covid-19 cases are in the 20 40 years age groups(57%)
- There are more females affected as age rises



# **DEATHS ANALYSIS**

# Age and Sex Distribution of Deaths



# **COMMENTS**

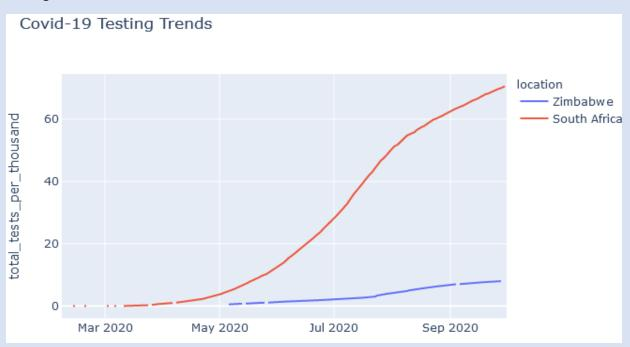
- Most Deaths are between 40 and 80 years of Age(68%)
- There are more deaths from males as age rises

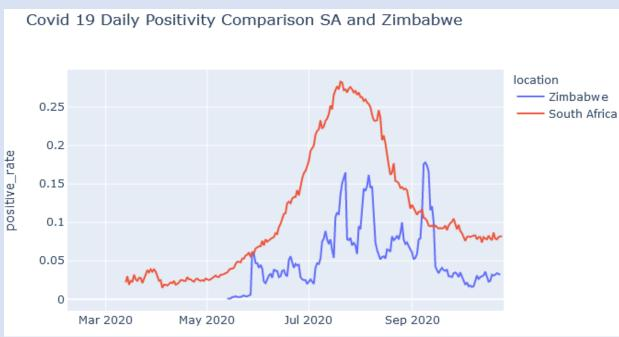
## **TESTING DATA**

Test Type	Cumulative	
PCR	139 450	
RDT	109 763	



### **Testing Trends**





#### **COMMENTS**

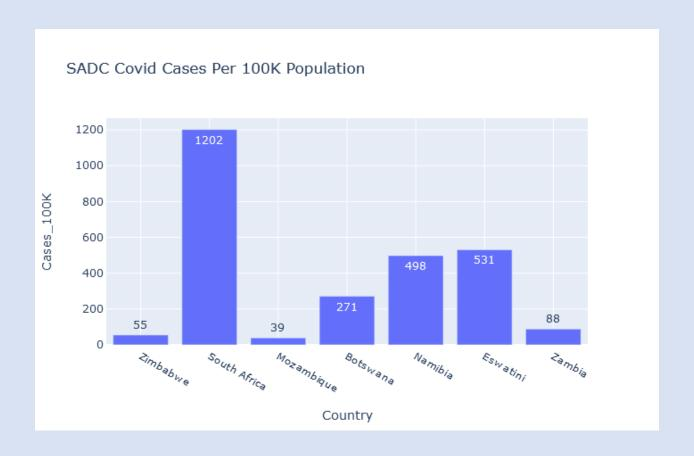
• The Daily Positivity Comparison Data is as at 26/10/2020

\*Testing rates data is not available for other SADC countries

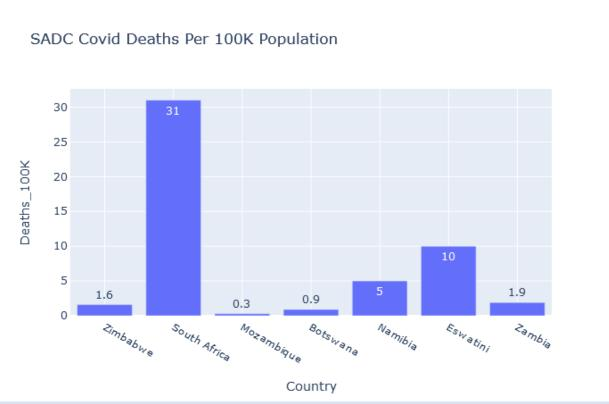


# **Regional Analyses**

Country	Cumulative Cases	Cumulative Deaths
Zimbabwe	8320	242
South Africa	717851	19053
Mozambique	12273	89
Botswana	6283	21
Namibia	12729	133
Eswatini	5875	116
Zambia	16243	348







#### **COMMENTS**

• SA has now surpassed 710 000 cases and has the highest cases and deaths per capita in the SADC region

## #MaskUp #Social Distancing #Stay at Home # Lets Beat Corona

- \*The Seven-Day Rolling average or moving average is used to take care of fluctuations in sample processing due by weekends or backlogs due to other operational issues. It is a mean of the last seven days' cases and it is calculated daily. It is used to highlight a finer trend of the variable being reported in this case New Covid-19 Cases in Zimbabwe.
- The Public is encouraged to keep following MOHCC prevention guidelines as a rise in cases has been noted with most cases reported by Bulawayo in the last two weeks



